PK7500SF

Profile™ Series 27" Built-In Double Convection Wall Oven

Dimensions and Installation Information (in inches)

Most 30" Wall Cabinets can be used with this unit.

Note: These ovens are not approved for stackable installations. Cabinets installed adjacent to wall ovens must have an adhesion spec of at least a 194°F temperature rating.

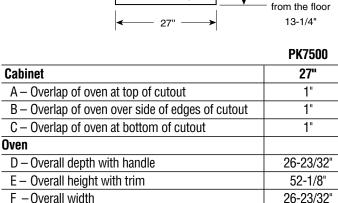
Door handle protrudes 3" from door face. Cabinets and drawers on adjacent 45° and 90° walls should be placed to avoid interference with the handle.

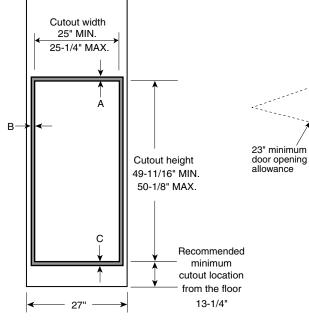
Electric wall ovens are not approved for installation with a plug and receptacle. They must be hard wired in accordance with installation instructions.

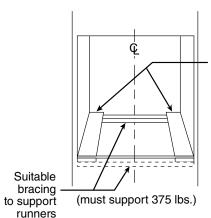
Installation Information: Before installing, consult installation instructions packed with product for current dimensional data.

Side-by-side installations rerquire at least 2" between cutouts.

KW Rating	
240V	7.2
208V	5.4
Breaker Size	
240V	30 Amps
208V	30 Amps







2 x 4 or equivalent runners level with bottom of cutout and flush with sides of cutout or solid bottom floor.

8-3/4" MAX.

Condui

Cutout depth 23-1/2" MIN Junction box

location

44" to

bottom of

junction box





imagination at work For que

For answers to your Monogram® or GE appliance questions, visit our website at geappliances.com or call GE Answer Center® service, 800.626.2000.

PK7500SF

Profile™ Series 27" Built-In Double Convection Wall Oven

Features and Benefits

- True European Convection (Upper Oven Only) Achieve delicious results from a third heating element and fan combination
- Connected Wirelessly control oven functions from your smartphone
- Ten-Pass Bake Element Even baking is assured with heat that covers more surface area
- Eight-Pass Broil Element Get full broil coverage and even browning from edge to edge
- Self-Clean Heavy-Duty Roller Rack Easily access items with racks that glide smoothly
- Halogen Interior Oven Lighting Easily see how your food is baking
- Self-clean with Steam Clean Option (Both Ovens) Clean your oven the way you want
- Glass Touch Controls Set temperatures quickly and clean with little effort
- Double Oven 8.6 cu. ft. Total Oven Capacity (4.3 cu. ft. Both Ovens) Large meals are easy with capacity that fits more at one time
- Black Gloss Oven Interior Enjoy a clean and sleek appearance
- Model PK7500SFSS Stainless steel



