# A Precision series TRange-top





GRT484QG

## 48" RANGE-TOP FEATURES

140 Deg. Simmer – 19,000 BTU Power-Flo™ burners (sealed)\*

800 — 30,000 BTU Power-Wok<sup>тм</sup> burner\*

18,000 BTU Infra-Q<sup>™</sup> infrared BBQ grill\*

BBQ-Grill sections includes Tru-Side™ channeling grates that reduce flare-ups\* Full extension drip trays on EZ-Glides\*

18,000 BTU Thermo-Griddle  $^{\text{TM}}$  – 3/8" thick thermostatically controlled griddle plate 30,000 BTU double Thermo-Griddle  $^{\text{TM}}*$ 

Stay-Cool™ die cast, chrome plated metal knobs\*

Auto-ignition/re-ignition on all burners

Stainless steel BBQ grill and griddle covers come standard

Smooth-top continuous cast iron grates with easy to clean matte porcelain finish

### **AVAILABLE ACCESSORIES**

Conversion kits

Birch wood chopping blocks

CRK48 - Caberne and red knobs

P48SLB – 9" stainless steel wall mount low back

P48SHS – 19" stainless steel wall mount high shelf

Wok ring

## COMPLIMENTARY PRODUCTS

PSVH48HL – 48" Performance Series vent hood w/ 1200 CFM blower + heat lamps + lights

PSVH48L-48" Performance Series vent hood w/ I200 CFM blower + lights

Duct covers

GRT24WK − 24" 30,000 BTU built in Power-Wok<sup>™</sup> range-top

GRT30Q – 30" 40,000 BTU built in Infra-Q™ infrared BBQ grill

### SHIPPING WEIGHT

245-300 LBS

# **ELECTRICAL RATINGS**

VOLTAGE	CURRENT/POWER	FREQUENCY	
120 VAC	IS AMP	60 HZ	

### **GAS RATINGS**

	NATURAL GAS	PROPANE
eccure	5 O" W C	IO" W.C

Manifold pressure:

**OTHER** 

### 3.0

"0" clearance base cabinet installation

Field convertible to LP or NG depending on gas type

ETL certified for USA and Canada

2 years full parts and labor covers entire product (conditions apply)












GAS RANGE-TOP MODELS AVAILABLE


GRT488 – 48" 8 burner range-top\*



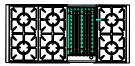
GRT484W – 48" 4 burner w/ 24" Power-Wok™ range-top\*



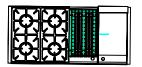
 $\begin{array}{l} \mathsf{GRT484G} - \mathsf{48"} \; \mathsf{4} \; \mathsf{burner} \; \mathsf{w/} \; \mathsf{24"} \\ \mathsf{Thermo-Griddle^{\mathsf{\tiny TM}}} \; \mathsf{range-top*} \end{array}$ 



GRT486G - 48" 6 burner w/ 12" Thermo-Griddle<sup>TM</sup> range-top

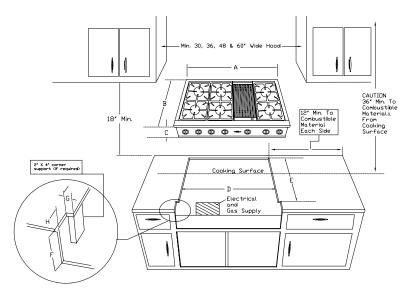


GRT486Q – 48" 6 burner w/ I2" Infra-Q™ range-top

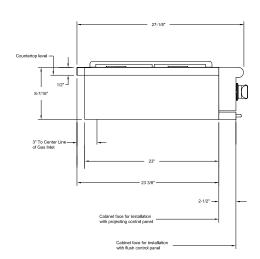


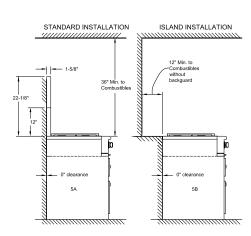
GRT484QG - 48" 4 burner w/ 12" Infra-Q $^{TM}$  + 12" Thermo-Griddle $^{TM}$  range-top

## CABINET PREPARATION



MODELS	A	В	С	D	E	F	G	Н
GRT30 Models	29 7/8	27 1/8	8 1/4	28 15/16	23 1/8	7 1/2	1/2	2-1/2
GRT36 Models	35 7/8	27 1/8	8 1/4	35 15/16	23 1/8	7 1/2	1/2	2-1/2
GRT48 Models	47 7/8	27 1/8	8 1/4	46 15/16	23 1/8	7 1/2	1/2	2-1/2
GRT60 Modele	59.7/8	27.1/8	8 1/4	58 15/16	23 1/8	7 1/2	1/2	2,1/2







<sup>\*</sup> Special order (longer lead times may apply)