## 30" Induction Slide-in Range

800 Series - Black Stainless Steel HII8046U





**HII8046U** Black Stainless Steel

Also available in: Stainless HII8056U Steel

Black stainless steel helps guard against scratches and fingerprints to maintain their bold look.

#### **Features & Benefits**

Innovative induction technology offers fast precise & efficient cooking.

Induction cooktop offers faster cooking results than gas or electric.

The warming drawer keeps your meals warm and ready to serve.

SpeedBoost® boils water 2x as fast as conventional electric ranges.

Genuine European convection for even baking results on multiple racks.

General Properties			
Cooking modes	Bake, Variable Broil (hi & low), Roast, Warm, Proof Dough, Convection Bake, Convection Broil, Convection Roast, Multi-Rack Genuine European Convection, Convection Conversion, Pizza, Temperature Probe, Fast Preheat, Sabbath		
Cleaning type		Self clean	
Interior light		1	
Kitchen timer		Yes	
Drawer type		Warming drawer	
Oven Performance			
Bake / broil element watts (W)		2,400 / 3,800 W	
Convection element watts (W)		2,000 W	
Element Performance			
Total cooktop elements		4	
Power of front left element watts (W)		1,400 W (2,200 w/ boost)	
Power of back left element watts (W)		2,200 W (3,700 w/ boost)	
Power of back right element watts (W)		2,600 W (3,700 w/ boost)	
Power of front right element watts (W)		1,400 W (2,200 w/ boost)	
Element Siz	е		
Dimension of front left heating element		6"	
Dimension of back left heating element		9"	
Dimension of back right heating element		11"	
Dimension of front right heating element		6"	

Technical Details		
Watts (W)	11,700 / 14,000 W	
Circuit breaker (A)	40 A	
Volts (V)	208 V / 240 V	
Frequency (Hz)	60 Hz	
Plug type	N/A	
Energy source	Electric	
Dimensions & Weight		
Overall appliance dimensions (HxWxD)(in.)	36 1/2"-38" x 31 1/2" x 28 7/8"	
Required cutout size (HxWxD)(in.)	35 1/2"-37" x 30" x 25"	
Adjustable range height (in.)	1 1/2"	
Oven cavity size (cu. ft.)	4.6	
Overall oven interior dimensions (HxWxD)(in.)	17 13/16" x 24 1/8" x 18"	
Usable oven interior dimensions (HxWxD)(in.)	12 5/16" x 23 1/4" x 15 1/4"	
Net weight (lbs)	239 lbs	
Accessories-Included		

Use and care manual, installation guide, temperature probe, 3 standard racks

#### **Accessories-Optional**







Accessories: To purchase Bosch accessories, cleaners & parts please visit www.bosch-home.com/us/store or call 1-800-944-2904 (Mon to Fri 5 am to 6 pm PST, Sat 6 am to 3 pm PST).

Notes: All height, width and depth dimensions are shown in inches. BSH reserves the absolute and unrestricted right to change product materials and specifications, at any time, without notice. Consult the product's installation instructions for final dimensional data and other details prior to making cutout.

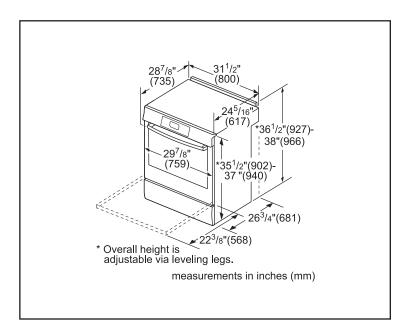
Warranties: Please see Use & Care manual or Bosch website for statement of limited warranty.

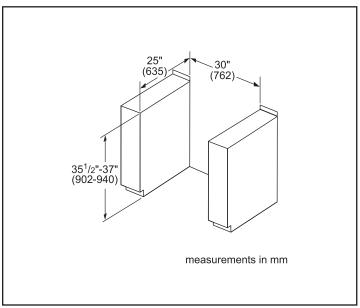
# 30" Induction Slide-in Range

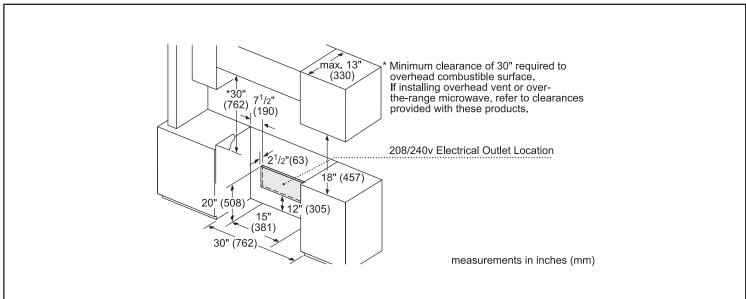
800 Series - Black Stainless Steel HII8046U



### **Installation Details**







Accessories: To purchase Bosch accessories, cleaners & parts please visit www.bosch-home.com/us/store or call 1-800-944-2904 (Mon to Fri 5 am to 6 pm PST, Sat 6 am to 3 pm PST).

Notes: All height, width and depth dimensions are shown in inches. BSH reserves the absolute and unrestricted right to change product materials and specifications, at any time, without notice. Consult the product's installation instructions for final dimensional data and other details prior to making cutout.

Warranties: Please see Use & Care manual or Bosch website for statement of limited warranty.