

PROFESSIONAL SERIES, COMMERCIAL-DEPTH, PORCELAIN COOKTOP SURFACE



FEATURES & BENEFITS

- ★ Largest Pro Range Oven capacity in the industry @ 10.6 cu. ft. overall (5.7 cu. ft. main oven & 4.9 cu. ft. secondary oven)
- ★ 24" Double griddle with two independently controlled zones (left & right)
- ★ Patented Pedestal Star[®] Burner with QuickClean Base[®] designed for easy surface cleaning and superior heat spread for any size pan
- ★ Powerful 22,000 BTU (NG) burner (front left)
- ★ Precision simmering capabilities as low as 100°F (375 BTU) with 4 ExtraLow[®] Simmer burners
- \star SoftClose[®] hinges for ultra smooth closing of the oven door
- ★ Two hour rapid self-cleaning

TECHNICAL DETAILS

Circuit Breaker (A)	50 A
Volts (V)	240 / 208 V
Frequency (Hz)	60 Hz
Plug Туре	240V-4 Prong
Power Cord Length (in)	Purchase Separately
Energy Source	Gas and Electric
Gas Туре	Natural Gas 15 mbar (USA)
Alternative Gas Type	Liquid Gas 27.5 mbar (USA)

SEE PAGE 2 FOR OPTIONAL ACCESSORIES

ACCESSORIES (INCLUDED)

1 X Nozzle Set for Liquid Gas, 3 X Telescopic Racks, 3 X Telescopic Racks - Secondary Oven, 1 X Temperature Sensor, 1 X Island Trim, 1 X Broiler Pan Small, 1 X Broiler Pan, Probe

WARRANTY	
Limited Warranty, Entire Appliance, Parts and Labor	2 Year

GENERAL PROPERTIES		
Oven Capacity	5.7 / 4.9 cu. ft.	
Cooking Modes - Main / Large Cavity		
Bake, Convection Bake, Broil, Convection Broil, Roast, Convection Roast, Self Clean, Keep Warm		
Cooking Modes - Small Cavity		
Bake, Convection Bake, Broil, Convection Broil, Roast, Convection Roast, Self Clean, Proof		
Additional Features		
Meat Probe, Sabbath Function, Cook Timer, Kitch	nen Timer	
Cleaning Type	Self Clean (Both)	
Type of Grate	Continuous Cast Iron	
Controls	Metal Knobs and LCD Display	
Warming Drawer	No	
Sealed Burners	Yes	
OVEN PERFORMANCE		
Bake Power	2,000 W (Lg) / 2,000 W (Sm)	
Broil Power	3,600 W (Lg) / 3,000 W (Sm)	
Convection Power	2,750 W (Lg) / 2,750 W (Sm)	
BURNER PERFORMANCE		
BURNER PERFORMANCE Total Number of Cooktop Burners	6 + Griddle	
	6 + Griddle 22,000 (NG) / 18,000 (LP) and XLO	
Total Number of Cooktop Burners	22,000 (NG) / 18,000	
Total Number of Cooktop Burners Power of Front Left Burner BTU	22,000 (NG) / 18,000 (LP) and XLO 12,500 (NG) / 11,000	
Total Number of Cooktop Burners Power of Front Left Burner BTU Power of Back Left Burner BTU	22,000 (NG) / 18,000 (LP) and XLO 12,500 (NG) / 11,000 (LP) and XLO 12,500 (NG) / 11,000	
Total Number of Cooktop Burners Power of Front Left Burner BTU Power of Back Left Burner BTU Power of Back Center Burner BTU	22,000 (NG) / 18,000 (LP) and XLO 12,500 (NG) / 11,000 (LP) and XLO 12,500 (NG) / 11,000 (LP) 18,000 (NG) / 15,000	
Total Number of Cooktop Burners Power of Front Left Burner BTU Power of Back Left Burner BTU Power of Back Center Burner BTU Power of Front Center Burner BTU	22,000 (NG) / 18,000 (LP) and XLO 12,500 (NG) / 11,000 (LP) and XLO 12,500 (NG) / 11,000 (LP) 18,000 (NG) / 15,000 (LP)	
Total Number of Cooktop Burners Power of Front Left Burner BTU Power of Back Left Burner BTU Power of Back Center Burner BTU Power of Front Center Burner BTU Power of Center 12" Electric Griddle (W)	22,000 (NG) / 18,000 (LP) and XLO 12,500 (NG) / 11,000 (LP) and XLO 12,500 (NG) / 11,000 (LP) 18,000 (NG) / 15,000 (LP) N/A	
Total Number of Cooktop Burners Power of Front Left Burner BTU Power of Back Left Burner BTU Power of Back Center Burner BTU Power of Front Center Burner BTU Power of Center 12" Electric Griddle (W) Power of Center 12" Electric Grill (W)	22,000 (NG) / 18,000 (LP) and XLO 12,500 (NG) / 11,000 (LP) and XLO 12,500 (NG) / 11,000 (LP) 18,000 (NG) / 15,000 (LP) N/A N/A	
Total Number of Cooktop BurnersPower of Front Left Burner BTUPower of Back Left Burner BTUPower of Back Center Burner BTUPower of Front Center Burner BTUPower of Center 12" Electric Griddle (W)Power of Center 12" Electric Grill (W)Power of Center 24" Dual Zone Electric Griddle	22,000 (NG) / 18,000 (LP) and XLO 12,500 (NG) / 11,000 (LP) and XLO 12,500 (NG) / 11,000 (LP) 18,000 (NG) / 15,000 (LP) N/A N/A 1,630 W (Left & Right)	
Total Number of Cooktop BurnersPower of Front Left Burner BTUPower of Back Left Burner BTUPower of Back Center Burner BTUPower of Front Center Burner BTUPower of Center 12" Electric Griddle (W)Power of Center 24" Dual Zone Electric GriddlePower of Far Right 12" Electric Griddle (W)	22,000 (NG) / 18,000 (LP) and XLO 12,500 (NG) / 11,000 (LP) and XLO 12,500 (NG) / 11,000 (LP) 18,000 (NG) / 15,000 (LP) N/A N/A 1,630 W (Left & Right) N/A 15,000 (NG) / 9,100	
Total Number of Cooktop Burners Power of Front Left Burner BTU Power of Back Left Burner BTU Power of Back Center Burner BTU Power of Front Center Burner BTU Power of Center 12" Electric Griddle (W) Power of Center 12" Electric Grill (W) Power of Center 24" Dual Zone Electric Griddle Power of Far Right 12" Electric Griddle (W) Power of Back Right Burner BTU	22,000 (NG) / 18,000 (LP) and XLO 12,500 (NG) / 11,000 (LP) and XLO 12,500 (NG) / 11,000 (LP) 18,000 (NG) / 15,000 (LP) N/A N/A 1,630 W (Left & Right) N/A 15,000 (NG) / 9,100 (LP) and XLO 18,000 (NG) / 15,000	
Total Number of Cooktop Burners Power of Front Left Burner BTU Power of Back Left Burner BTU Power of Back Center Burner BTU Power of Front Center Burner BTU Power of Center 12" Electric Griddle (W) Power of Center 24" Dual Zone Electric Griddle Power of Far Right 12" Electric Griddle (W) Power of Far Right Burner BTU Power of Front Right Burner BTU	22,000 (NG) / 18,000 (LP) and XLO 12,500 (NG) / 11,000 (LP) and XLO 12,500 (NG) / 11,000 (LP) 18,000 (NG) / 15,000 (LP) N/A N/A 1,630 W (Left & Right) N/A 15,000 (NG) / 9,100 (LP) and XLO 18,000 (NG) / 15,000	
Total Number of Cooktop BurnersPower of Front Left Burner BTUPower of Back Left Burner BTUPower of Back Center Burner BTUPower of Front Center Burner BTUPower of Center 12" Electric Griddle (W)Power of Center 24" Dual Zone Electric GriddlePower of Far Right 12" Electric Griddle (W)Power of Font Right Burner BTUPower of Front Right Burner BTUDIMENSIONS & WEIGHT	22,000 (NG) / 18,000 (LP) and XLO 12,500 (NG) / 11,000 (LP) and XLO 12,500 (NG) / 11,000 (LP) 18,000 (NG) / 15,000 (LP) N/A 1,630 W (Left & Right) N/A 15,000 (NG) / 9,100 (LP) and XLO 18,000 (NG) / 15,000 (LP) and XLO	
Total Number of Cooktop BurnersPower of Front Left Burner BTUPower of Back Left Burner BTUPower of Back Center Burner BTUPower of Front Center Burner BTUPower of Center 12" Electric Griddle (W)Power of Center 12" Electric Griddle (W)Power of Center 24" Dual Zone Electric GriddlePower of Far Right 12" Electric Griddle (W)Power of Front Right Burner BTUPower of Front Right Burner BTU	22,000 (NG) / 18,000 (LP) and XLO 12,500 (NG) / 11,000 (LP) and XLO 12,500 (NG) / 11,000 (LP) 18,000 (NG) / 15,000 (LP) N/A N/A 1,630 W (Left & Right) N/A 15,000 (NG) / 9,100 (LP) and XLO 18,000 (NG) / 15,000 (LP) and XLO 18,000 (NG) / 15,000 (LP) and XLO 35 7/8"-36 3/4" × 59 15/16" × 28 3/4"	



PROFESSIONAL SERIES, COMMERCIAL-DEPTH, PORCELAIN COOKTOP SURFACE

ACCESSORIES (OPTIONAL)



PA24CVRR 24" Pro Griddle Cover



PA12CHPBLK 12" Cutting Board

PAKNOBLURG

Blue Knob Pro Grand Kit



PWOKRINGHC Wok Ring

PAGRIDDLE

Griddle

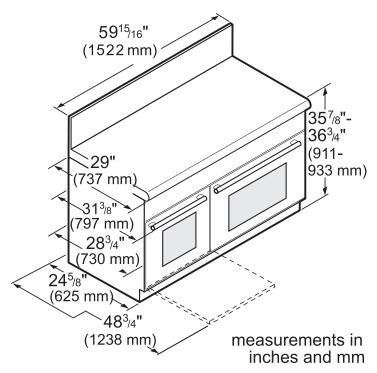


PA60RLBG 9" Low Backguard



PA60RTKG Toekick

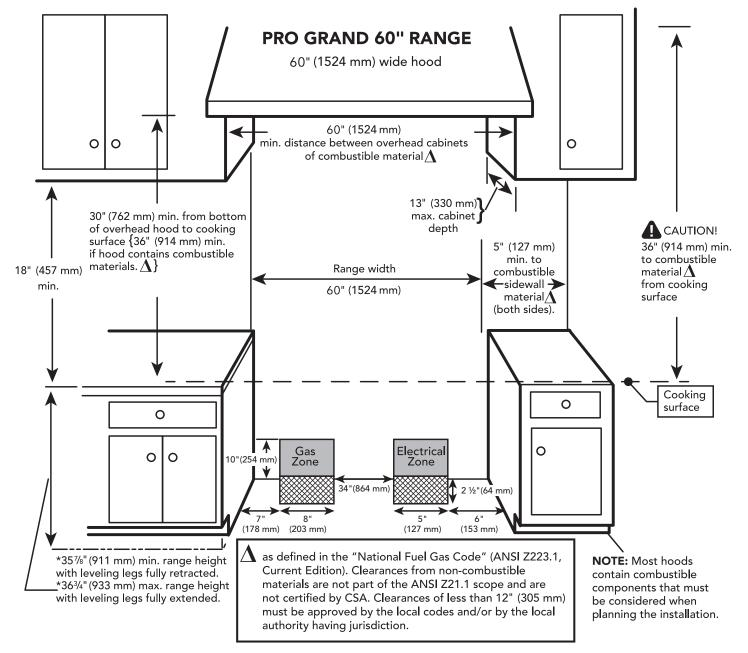






PROFESSIONAL SERIES, COMMERCIAL-DEPTH, PORCELAIN COOKTOP SURFACE

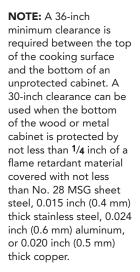
60-INCH RANGE CUTOUT DIMENSIONS

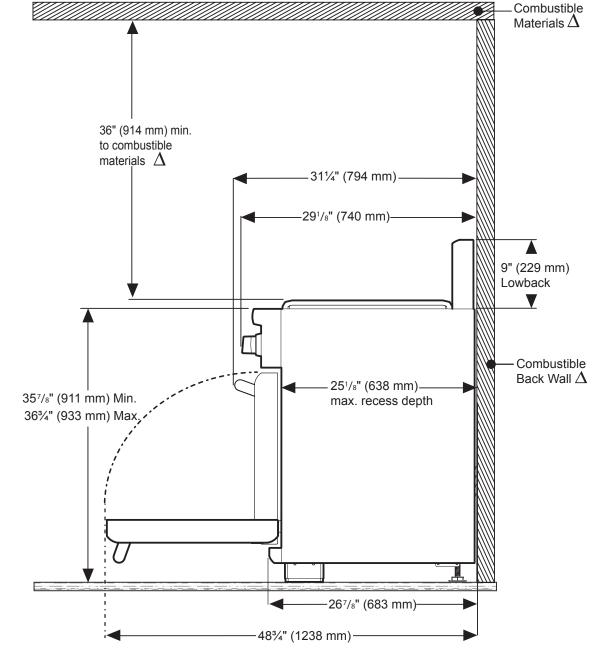


PRD606REG 60-INCH DUAL-FUEL PRO GRAND® RANGE WITH DOUBLE GRIDDLE PROFESSIONAL SERIES, COMMERCIAL-DEPTH, PORCELAIN COOKTOP SURFACE



60-INCH RANGE DIMENSIONS AND CLEARANCE REQUIREMENTS WITH "LOW BACK"



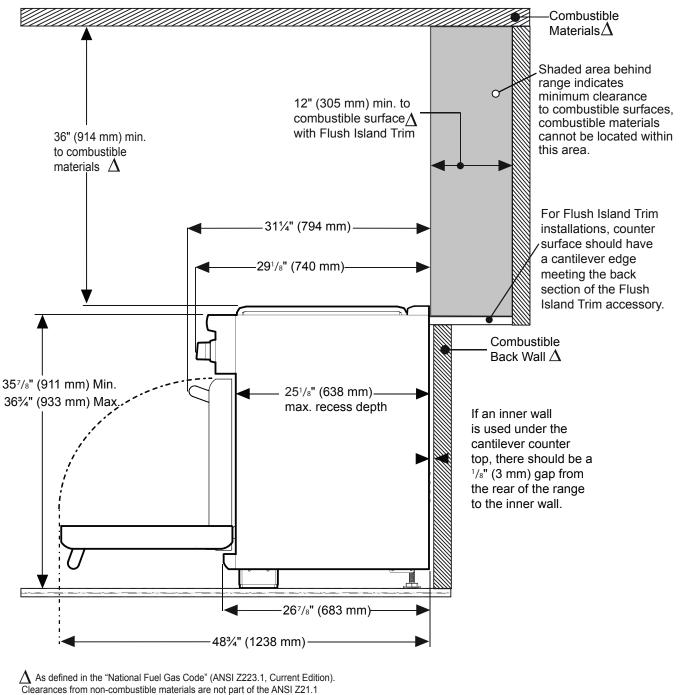


 Δ As defined in the "National Fuel Gas Code" (ANSI Z223.1, Current Edition). Clearances from non-combustible materials are not part of the ANSI Z21.1 scope and are not certified by CSA. Clearances of less than 12" (305 mm) must be approved by the local codes and/or by the local authority having jurisdiction.



PROFESSIONAL SERIES, COMMERCIAL-DEPTH, PORCELAIN COOKTOP SURFACE

60-INCH RANGE DIMENSIONS AND CLEARANCE REQUIREMENTS WITH "FLUSH ISLAND TRIM"



scope and are not certified by CSA. Clearances of less than 12" (305 mm)

must be approved by the local codes and/or by the local authority having jurisdiction.

These warranties give you specific legal rights and you may have other rights that vary from state to state. Full warranty and limited warranty from date of installation. For complete warranty details, refer to your Use & Care manual, or ask your dealer.

Specifications are for planning purposes only. Refer to installation instructions and consult your countertop supplier prior to making counter opening. Consult with a heating and ventilation engineer for your specific ventilation requirements. For the most detailed information, refer to installation instructions accompanying product or write to Thermador indicating the model number. Specifications are correct at time of printing. Thermador reserves the right to change product specifications or design without notice. Some models are certified for use in Canada. Thermador is not responsible for products that are transported from the U.S. for use in Canada.

1 800 735 4328 | USA THERMADOR.COM | CANADA THERMADOR.CA | ©2015 BSH HOME APPLIANCES CORPORATION. ALL RIGHTS RESERVED.