# 24" Recessed Handle Dishwasher

300 Series - Stainless Steel SHEM63W55N





SHEM63W55N Stainless Steel

Also available in:

White SHEM63W52N Black SHEM63W56N

The 3rd rack provides the perfect space for silverware and large utensils while its V shape leaves room below for taller items.

#### **Features & Benefits**

44 dBA: Quietest dishwasher brand in the

A 3rd rack adds versatility and offers 30% more loading area.

FlexSpace™ Tines fold back to fit your larger pots & pans.

RackMatic® offers 3 height levels, for 9 possible rack positions.

Speed60® gets your dishes dirty to dry in about an hour.

| General Properties                    |                               |
|---------------------------------------|-------------------------------|
| Number of wash cycles                 | 5                             |
| Number of options                     | 4                             |
| dBA                                   | 44                            |
| Third rack                            | Standard 3rd Rack             |
| Rack adjustability                    | Rackmatic®                    |
| Tub material                          | Stainless Steel               |
| Control type                          | Buttons                       |
| Concealed heating element             | Yes                           |
| Leak protection system                | 24/7 AquaStop®                |
| Water softener                        | No                            |
| Five-level wash                       | Yes                           |
| ChildLock                             | Yes                           |
| Special features                      | Extra Dry Option,<br>Speed60® |
| Efficiency                            |                               |
| Water usage per cycle                 | 3.5                           |
| Energy efficiency class               | Tier 1                        |
| ENERGY STAR® qualified                | Yes                           |
| Total annual energy consumption (kWh) | 269                           |
| Total annual water consumption (g)    | 623.5                         |
| Capacity                              |                               |
| Number of place settings              | 16                            |



| Technical Details                         |                                 |
|-------------------------------------------|---------------------------------|
| Watts (W)                                 | 1440 W                          |
| Current (A)                               | 12 Amps                         |
| Volts (V)                                 | 120 V                           |
| Frequency (Hz)                            | 60 Hz                           |
| Power cord length                         | N/A                             |
| Minimum water pressure (lb/sin)           | 14                              |
| Length outlet hose (in)                   | 79"                             |
| Dimensions & Weight                       |                                 |
| Overall appliance dimensions (HxWxD) (in) | 33 7/8" x 23 9/16"<br>x 23 3/4" |
| Required cutout size (HxWxD) (in)         | 33 7/8" x 23 5/8"<br>x 24"      |
| Adjustable feet                           | Yes                             |
| Net weight (lbs)                          | 91 lbs                          |
| Accessories—Optional                      |                                 |
| Drain Hose Extension Kit                  | SGZ1010UC                       |
| Silverware Basket US<br>Duo               | SMZ4000UC                       |
| Dishwasher Accessory<br>Kit               | SMZ5000                         |
| Anti-Tarnish Silverware<br>Cassette       | SMZ5002UC                       |
| Powercord with Cold<br>Plug               | SMZPC002UC                      |
|                                           |                                 |





For help and assistance with Bosch accessories please visit: www.bosch-eshop.com/eshop/bosch/us or call 1-800-944-2904 Mon-Fri 5am to 6pm PST Sat 6am to 3pm PST

Notes: All height, width and depth dimensions are shown in inches. BSH reserves the absolute and unrestricted right to change product materials and specifications, at any time, without notice. Consult the product's installation instructions for final dimensional data and other details prior to making cutout. Applicable product warranty can be found in accompanying product literature or you may contact your account manager for further details.

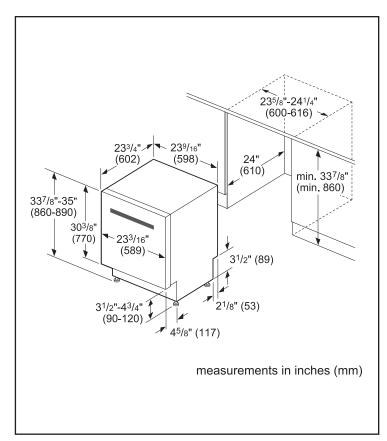
Warranties: Bosch warrants that the Product is free from defects in materials and workmanship for a period of three hundred and sixty-five (365) days from the date of purchase. The foregoing timeline begins to run upon the date of purchase, and shall not be stalled, tolled, extended, or suspended, for any reason whatsoever. This Product is also warranted to be free from cosmetic defects in material and workmanship (such as scratches of stainless steel, paint/porcelain blemishes, chip, dents, or other damage) to the finish of the Product, for a period of thirty (30) days from the date of purchase or closing date for new construction. This cosmetic warranty excludes slight color variations due to inherent differences in painted and porcelain parts, as well as differences caused by kitchen lighting, product location, or other similar factors. This cosmetic warranty specifically excludes any display, floor, "As Is", or "B" stock appliances.

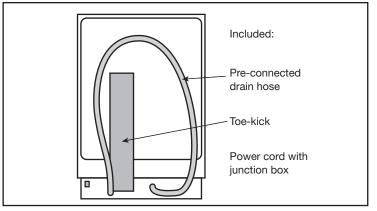
# 24" Recessed Handle Dishwasher

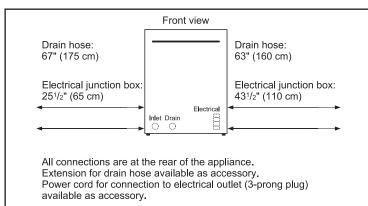
300 Series - Stainless Steel SHEM63W55N

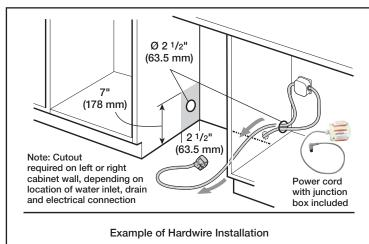


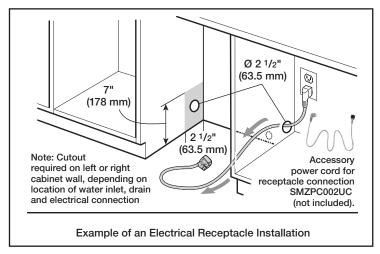
### **Installation Details**











For help and assistance with Bosch accessories please visit: www.bosch-eshop.com/eshop/bosch/us or call 1-800-944-2904 Mon-Fri 5am to 6pm PST Sat 6am to 3pm PST

Notes: All height, width and depth dimensions are shown in inches. BSH reserves the absolute and unrestricted right to change product materials and specifications, at any time, without notice. Consult the product's installation instructions for final dimensional data and other details prior to making cutout. Applicable product warranty can be found in accompanying product literature or you may contact your account manager for further details.

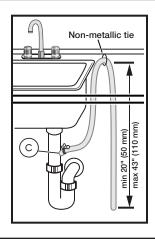
Warranties: Bosch warrants that the Product is free from defects in materials and workmanship for a period of three hundred and sixty-five (365) days from the date of purchase. The foregoing timeline begins to run upon the date of purchase, and shall not be stalled, tolled, extended, or suspended, for any reason whatsoever. This Product is also warranted to be free from cosmetic defects in material and workmanship (such as scratches of stainless steel, paint/porcelain blemishes, chip, dents, or other damage) to the finish of the Product, for a period of thirty (30) days from the date of purchase or closing date for new construction. This cosmetic warranty excludes slight color variations due to inherent differences in painted and porcelain parts, as well as differences caused by kitchen lighting, product location, or other similar factors. This cosmetic warranty specifically excludes any display, floor, "As Is", or "B" stock appliances.

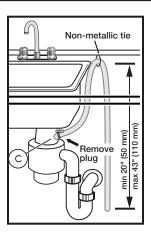
# 24" Recessed Handle Dishwasher

300 Series - Stainless Steel SHEM63W55N



### **Installation Details**





Note: Plumbing installations will vary - refer to local codes. Drain hose included is 79 (201 cm) and can be extended to a maximum of 155 3/4" (396 cm).

Always use the approved drain hose extension kit (SGZ1010UC).

Ensure a portion of the drain hose is raised between min. 20" (50 cm) and max. 43" (110 cm) above the cabinet floor.

For help and assistance with Bosch accessories please visit: www.bosch-eshop.com/eshop/bosch/us or call 1-800-944-2904 Mon-Fri 5am to 6pm PST Sat 6am to 3pm PST

Notes: All height, width and depth dimensions are shown in inches. BSH reserves the absolute and unrestricted right to change product materials and specifications, at any time, without notice. Consult the product's installation instructions for final dimensional data and other details prior to making cutout. Applicable product warranty can be found in accompanying product literature or you may contact your account manager for further details.

Warranties: Bosch warrants that the Product is free from defects in materials and workmanship for a period of three hundred and sixty-five (365) days from the date of purchase. The foregoing timeline begins to run upon the date of purchase, and shall not be stalled, tolled, extended, or suspended, for any reason whatsoever. This Product is also warranted to be free from cosmetic defects in material and workmanship (such as scratches of stainless steel, paint/porcelain blemishes, chip, dents, or other damage) to the finish of the Product, for a period of thirty (30) days from the date of purchase or closing date for new construction. This cosmetic warranty excludes slight color variations due to inherent differences in painted and porcelain parts, as well as differences caused by kitchen lighting, product location, or other similar factors. This cosmetic warranty specifically excludes any display, floor, "As Is", or "B" stock appliances.