Café[™] 1.5 Cu. Ft. Countertop Convection/Microwave Oven

CEB515P4MWM / CEB515P3MDS



FEATURES & BENEFITS

Achieve crisp, golden brown results with a **convection cooking** setting and a special **rack** that allows air to circulate around foods for even heat distribution.

Take the guesswork out of preparing your favorite foods with an **auto bake/auto roast** feature that uses preprogrammed cooking times and temperatures.

Even late-arriving guests can enjoy delicious results thanks to a **warming oven** that keeps foods ready to serve.

Enjoy consistently delicious results with sensor **cooking controls** that automatically adjust the time and power.

Create more room on the countertop for meal prep with a **built-in capable microwave** and matching trim kit CX152P4MWM/ CX153P4MWM or CX152P3MDS/CX153P3MDS.

Prepare large meals with ease thanks to **recessed turntable** that helps maximize space and allows for multiple dishes to cook at the same time.

Entertain with confidence with $\mbox{1.5}\ \mbox{cu. ft. capacity}$ that can handle more of your favorite foods

APPEARANCE

Installation	Countertop; Built-In
	Optional 27"; Built-In Kit CX152P4MWM/CX152P3MDS
Built-In Capability	Optional 30"; Built-In Kit CX153P4MWM/CX153P3MDS

FEATURES

Cooking System	Turntable		
Cooking Technology	Microwave/Convection		
Electronic Digital Display with Clock	Yes (LED)		
Express Cook	Instant-On 1-6		
Instant On Controls	Yes		
Microwave Watts (IEC-705)	1000.0 W		
Power Levels	10		
Rack Type	2 Removable Oven Racks - Pedestal		
Sound Volume Control	On/Off		
Timer (On/Off)	Yes		
Turntable	Glass Recessed		
Turntable Size	13.5 in		
Scrolling Display with Help	Yes		
Convection Cooking Controls	Bake; Roast		
Microwave Sensor Cooking Controls	Popcorn; Beverage; Reheat; Cook		
Control Features	Control Lock; Cook Time; Clock; Timer; Add 30 Seconds; Mute; Warm; Convection Bake; Convection Roast; Combination Auto Cook; Auto Bake; Auto Roast; Auto & Time Defrost; Display On/Off; Broil		
Microwave Oven Interior	Stainless Steel		
Combination Cooking Controls	Combination Cook		

CAPACITY

Total Capacity (cubic feet)	1.5 cu ft
Unit Capacity	Family-Size

ECONOMICAL/QUIET

Venting Type	Externally Vented

TECHNICAL DETAILS

Electrical Input - 120V Amperage	13.0
Electrical Input - 120V Watts	1500
Frequency (MHz)	2450
Volts/Hertz	120V; 60Hz

WEIGHTS & DIMENSIONS

Approximate Shipping Weight	44 lb		
Cavity (W x H x D)	15-1/2 x 10-7/8 x 15-1/2		
Depth with Door Open 90°	36-7/16 in		
Net Weight	38 lb		
Overall Depth	20 in		
Overall Height	13 in		
Overall Width	21-3/4 in		

WARRANTY

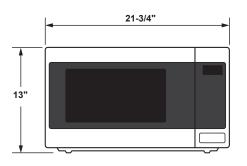
Parts warranty	Limited 1-year entire appliance	
Labor warranty	Limited 1-year entire appliance	
Warranty notes	See written warranty for full details	

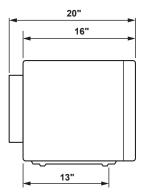
CAFÉ

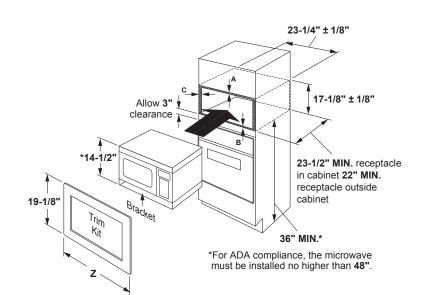
Café[™] 1.5 Cu. Ft. Countertop Convection/Microwave Oven

CEB515P4MWM / CEB515P3MDS

DIMENSIONS AND INSTALLATION INFORMATION







EXTERIOR DIMENSIONS (IN INCHES)

EATERIOR DIMENSIONS (IN INCHES)		
Height	13"	
Width	21-3/4"	
Depth	16"	
Depth including bumpout	20"	
Depth from back of case to front legs	13"	

CABINET OVERLAP REQUIREMENTS	30"	27"
A - Overlap of trim kit over top of cabinet	1"	1"
B - Overlap of trim kit over bottom of cabinet	1"	1"
C - Overlap of trim kit over sides of cabinet	3-5/16"	1-7/8"
NOTE: Allow an additional inch of clearance beyond trim	kit framo on all	cidoc

NOTE: Allow an additional inch of clearance beyond trim kit frame on all sides.

OPTIONAL ACCESSORY TRIM KITS (AVAILABLE AT ADDITIONAL COST)

For a custom built-in appearance, these kits allow built-in installation of the countertop microwave oven into a wall or cabinet alone and are U.L. approved for installation over a GE single electric wall oven. These kits should not be installed over a gas wall oven.

Note: 120V, 60-cycle, grounded power receptacle location optional on back within cabinet opening.

Installation Information: This information is not intended to be used for installing unit described. Before installing, consult installation instructions packed with product/kit for current dimensional data.

*Height of product when installed with kit rail and bottom duct: 14-1/2"

ACCESSORY TRIM KITS	"Z"	MAX HEIGHT	TRIM KITS
30" Deluxe	29-3/4"	19-1/8"	CX153P4MWM/CX153P3MDS
27" Deluxe	26-7/8"	19-1/8"	CX152P4MWM/CX152P3MDS

CAFÉ