

1 cup flour 1 egg 1 cup milk 9 sugar

# 42" Built-In Ventilation Hood ancake

DA 2518

Shown: DA 2518 Please note: This information is subject to change



## 42" Built-In Ventilation Hood

SPECIFICATIONS		
Overall Unit Dimensions	43³/4" (1102 mm) W x 12 <sup>7</sup> /8" (326 mm) H x 15 <sup>13</sup> /16" (402 mm) D	
Built-In		
Minimum Opening Dimensions	42 <sup>1</sup> / <sub>8</sub> " (1070 mm) W x 14 <sup>9</sup> / <sub>16</sub> " (370 mm) D	
Minimum Opening Thickness	₅‰" (16 mm)	
Maximum Opening Thickness	1³/₃" (35 mm)	
Fan		
Fan Speeds	4	
Maximum CFM	625 CFM, (Reducing Collar is available to reduce Air flow to less than 400 CFM)	
Duct		
Recommended Duct Diameter	6" (150 mm)	
Electrical		
Electrical Requirements	120V, 60Hz,15A	
Power Cord	Molded NEMA 5-15 plug, 2.5 ft (0.75 m)	
Shipping		
Shipping Weight	40.4 lbs (18.3 kg)	
Shipping Dimensions	46 <sup>1</sup> / <sub>16</sub> " W x 21 <sup>7</sup> / <sub>8</sub> " H x 18 <sup>1</sup> / <sub>2</sub> " D	
Optional Accessories		
Recirculation Kit (Round)	DUU 150	
Recirculation Kit (Rectangle)	DUU 151	
OdorFree Charcoal Filter	DKF 15-900	
CFM Reducing Collar	R2000	
Support		
Call Miele	(800) 999-1360	
Miele Website	∽ືiwww.mieleusa.com	
20/20 Link	ö2020technologies.com	

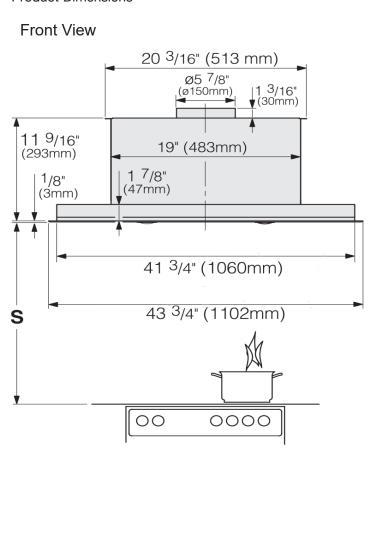


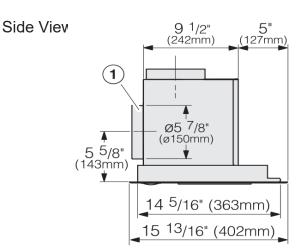
DA 2518 Item 28251855USA



## 42" Built-In Ventilation Hood

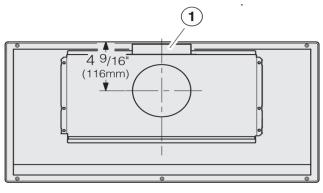
#### INSTALLATION SPECIFICATIONS Product Dimensions





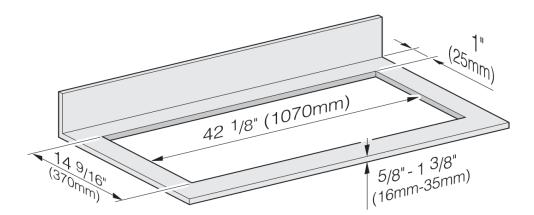
1) The ducting can also be connected at the back.

## Top View



1) The ducting can also be connected at the back.

Niche/Cutout Dimensions





## 42" Built-In Ventilation Hood

#### **INSTALLATION SPECIFICATIONS** Distance Between Cooktop and

Ventilation Hood (S)

Provided a larger distance is not given by the manufacturer of the cooktop, follow the minimum safety distances between a cooktop and the bottom of the hood.

Please also observe the information contained in the "IMPORTANT SAFETY INSTRUCTIONS" section of the manual.

	Minimum distance S		
Cooking appliance	Miele products	Non-Miele products	
Electric Cooktops	24" (610 mm)		
Electric Barbeques and Fryers	26" (660 mm)		
Multiburner Gas Cooktops ≤ 43,000 BTU/hr (12.6 W), no burner > 15,000 BTU/hr (4.5 kW).	26" (660 mm)	30" (760 mm)	
Multiburner Gas Cooktops ≤ 73,800 BTU/hr (21.6 W), no burner > 16,500 BTU/hr (4.8 kW)	30" (760 mm)		
Multiburner Gas Cooktops > 73,800 BTU/hr (21.6 W), or one of the burners > 16,500 BTU/hr (4.8 kW)	Not possible		
Single Burner Gas Cooktops ≤ 20,500 BTU/hr (6 kW)	26" (660 mm)	30" (760 mm)	
Single Burner Gas Cooktops > 20,500 BTU/hr (6 kW) ≤ 27,600 BTU/hr (8.1 kW)	30" (760 mm)		
Single Burner Gas Cooktops > 27,600 BTU/hr (8.1 kW)	Not possible		
If you are installing a front panel made of wood or plastic to the hood, observe			

the safety distances given by the cooktop manufacturer regarding the use of easily flammable materials.