

# **30-INCH SINGLE WALL OVEN**

## DOB30P977S | TRANSITIONAL STYLE



## AVAILABLE MODELS

DOB30P 977SM

Transitional 30" Single Wall Oven - Silver Stainless Steel

## FEATURES & BENEFITS

- → Exclusive Four-Part Dual Pure Convection heat, air, baffle and filter to precisely distribute heat for superior cooking results.
- → Steam and Convection Oven the power of steam assist and convection cooking in one.
- $\rightarrow$  Oven capacity: 5.1 cu. ft.
- ightarrow Easy to use / refill water reservoir for steam cooking.
- → 7" LCD control panel with Illumina<sup>™</sup> knobs.
- → BrightVue<sup>™</sup> integrated LED lights in the oven door + Halogen lights.
- → SoftShut<sup>m</sup> oven doors.
- → SmartThings app with integrated Wi-Fi to control and monitor remotely.

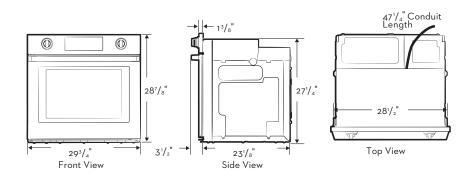
## ACCESSORIES (INCLUDED)

GLIDERACK™	2
STANDARD RACK	1
TEMPERATURE PROBE	1
MESH FILTER	2
AUTOMATIC WATER RESERVOIR	1

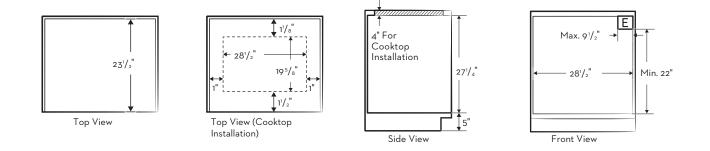
ACCESSORIES (OPTIONAL)	
COOKIE SHEETS (SET OF 3)	SKU - ACSM303
GENERAL PROPERTI ES	
	BAKE, BROIL, CONVECTION BAKE, CONVECTION ROAST, CONVECTION BROIL, STEAM BAKE, STEAM ROAST
ADD ITIONAL FEATURES	
CLEANING TYPE	SELF CLEAN & HYBRID CLEAN
CONTROLS	7" TFT LCD + KNOBS
WIFI	YES
RACK POSITIONS	6
CONVECTION TYPE	FOUR PART DUAL PURE CONVECTION
LIGHTING	BRIGHTVUE™ - LED + HALOGEN
OVEN PERFORMANCE	
BAKE	3,000W - 8 PASS
BROIL	4,400W - 10 PASS
CONVECTION ELEMENT	1,300W (EACH - 2,600W TOTAL)
STEAM RESERVOIR	650mL
CONTROLFEATURES	
DELAY START	YES
KITCHEN TIMER	YES
SABBATH MODE	YES
CHILD LOCK	YES
ADDITIONAL MODES	
KEEP WARM	YES
HEALTHY COOK	YES
STEAM PROOF	YES
DEHYDRATE	YES
CHEF MODE	YES
INSTANTHEAT™	YES
	YES
AUTO CONVERSION	YES
TECHNICAL DETAILS	
CIRCUIT BREAKER (A)	30
	240 / 208
FREQUENCY (HZ)	
	ELECTRIC
DIMENSIONS & WEIGHT	
APPLIANCE DIMENSIONS (W X H X D) (IN.)	29 3/4" X 28 7/8" X 24 1/2"
REQUIRED CUTOUT SIZE (W X H X D) (IN.)	30 1/4" X 29" X 24 7/8"
	5.1
	176.8 LBS
WARRANTY	
LIMITED, PARTS AND LABOR	2 YEARS



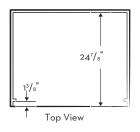
## **APPLIANCE DIMENSIONS**

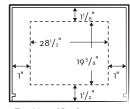


#### STANDARD CABINET DIMENSIONS



#### FLUSH CABINET DIMENSIONS





Top View (Cooktop Installation)

