

ESW 7680

30" Handless Warming Drawer - PureLine

Features:

- Keep food or plates and cups warm
- Fits 12 place settings
- Non-Slip Liner
- Control Panel with sensor controls

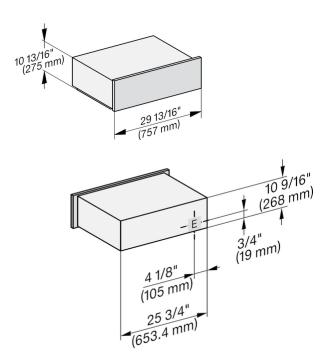


MATERIAL #

11794860

SPECIFICATIONS	
Overall Unit Dimensions	29 ¹³ /16" (757 mm) W x 10 ¹³ /16" (275 mm) H x 23 ⁷ /8" (608 mm) D
Niche	
Minimum Cabinet Niche Opening	28 ⁵ / ₈ " (724 mm) W x 10 ⁵ / ₈ " (270 mm) H x 24" (610 mm) D
Electrical	
Electrical Requirements	120V, 60Hz, 15 Amps
Power Cord	NEMA 5-15 plug, 5 ft (1.52 m)
Shipping	
Shipping Weight	74.3 lbs (33.7 kg)
Shipping Dimensions	33⁵/1₀" (845 mm) W x 14º/1₀" (370 mm) H x 29³/₅" (745 mm) D

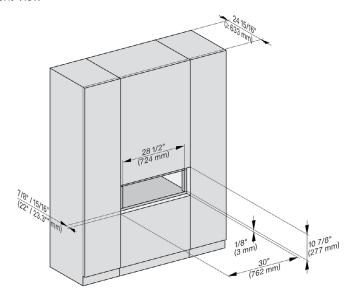
PRODUCT DIMENSIONS



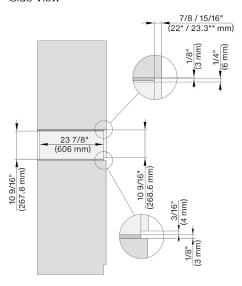


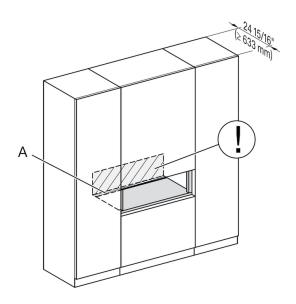
FLUSH CUTOUT DIMENSIONS

Front View



Side View





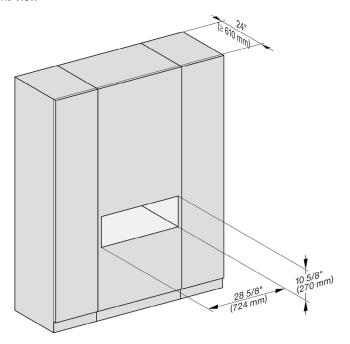
- A Cut-out (4" x 28" [100 mm x 720 mm]) in the bottom of the cabinet for the power cord and Ventilation
- ①- Electrical and water supplies are recommended to be placed in adjacent cabinetry.

 Additional cabinet depth is required when placing the electrical and water supplies behind the appliance.

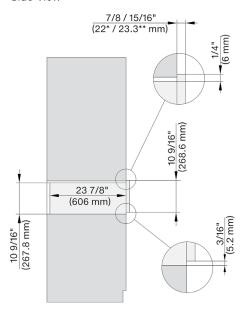


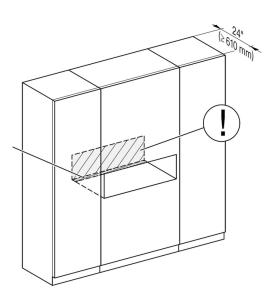
PROUD CUTOUT DIMENSIONS

Front View



Side View





- A Cut-out (4" x 28" [100 mm x 720 mm]) in the bottom of the cabinet for the power cord and Ventilation
- ①- Electrical and water supplies are recommended to be placed in adjacent cabinetry.

 Additional cabinet depth is required when placing the electrical and water supplies behind the appliance.