

# H 7870 BM - Graphite Gray 30" Speed Oven - VitroLine

### Features:

- Speed ovens combine the functionality of a microwave and compact convection oven into one appliance
- M-Touch Display Simple to use touch controls
- WifiConn@ct Monitor appliances from your mobile device
- Motion React Appliance reacts to you when approached
- Roast Probe Precise temperature control of food
- Automatic programs easily master new recipes

### Included:

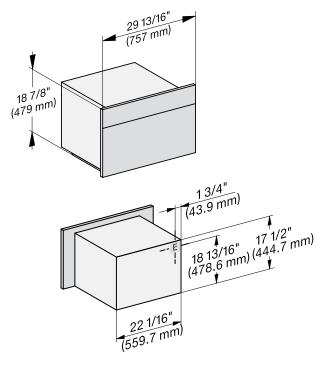
- 1 Baking and Roasting Rack with Perfect Clean
- 2 Glass Dishes



SPECIFICATIONS	
Overall Unit Dimensions	29 <sup>13</sup> / <sub>16</sub> " (757 mm) W x 18 <sup>7</sup> / <sub>8</sub> " (479 mm) H x 21 <sup>11</sup> / <sub>16</sub> " (551 mm) D
Niche	
Minimum Cabinet Niche Opening	18¹/₂" (470 mm) W x 28¹/₂" (724 mm) H x 24" (610 mm) D
Electrical	
Electrical Requirements	120/208-240V, 60Hz, 30 Amps
Power Cord	NEMA 14-30 plug, 5 ft (1.52 m)
Shipping	
Shipping Weight	128 lbs (58 kg)
Shipping Dimensions	30⁵/₅" (777 mm) W x 29¹/₄"(743 mm) H x 32²/₅"(837 mm) D



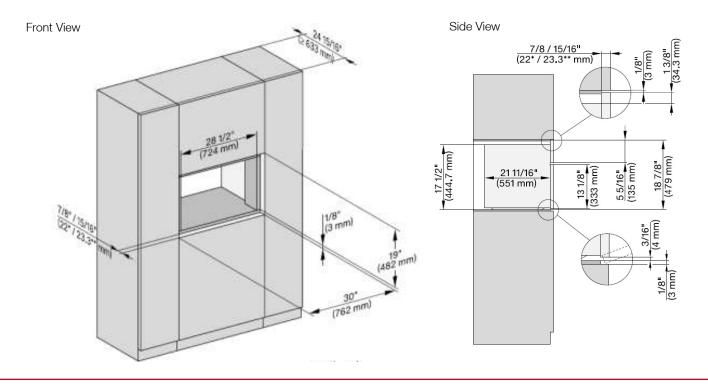
## PRODUCT DIMENSIONS

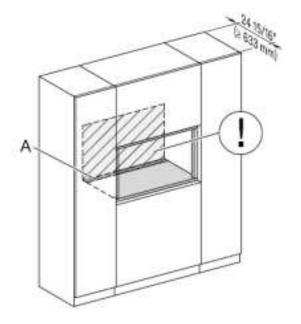


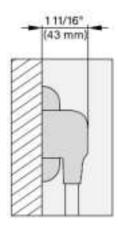
E = Electrical connection

# Míele

#### FLUSH CUTOUT DIMENSIONS





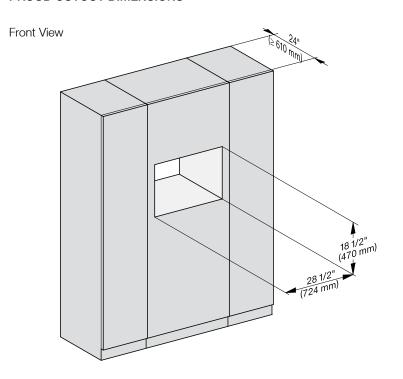


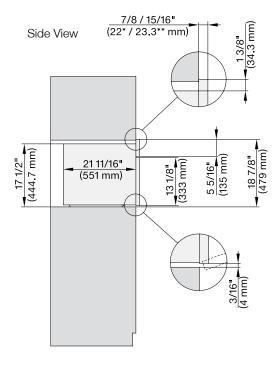
- A Cut-out (4" x 28" [100 mm x 720 mm]) in the bottom of the cabinet for the power cord and Ventilation
- ①- Electrical and water supplies are recommended to be placed in adjacent cabinetry.

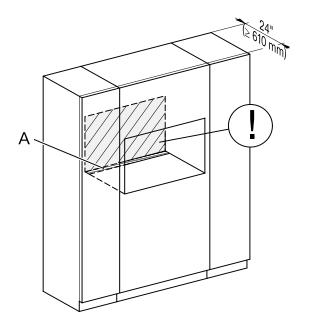
  Additional cabinet depth is required when placing the electrical and water supplies behind the appliance.

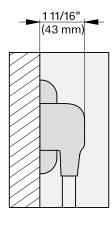
# Míele

#### PROUD CUTOUT DIMENSIONS









- A Cut-out (4" x 28" [100 mm x 720 mm]) in the bottom of the cabinet for the power cord and Ventilation
- ①- Electrical and water supplies are recommended to be placed in adjacent cabinetry.

  Additional cabinet depth is required when placing the electrical and water supplies behind the appliance.