

# H 7880 BP - Obsidian Black 30" Convection Oven - VitroLine

#### Features:

- M-Touch Display with Motion React Simple to use touch controls
- FoodView and Miele@Home see your food from anywhere with an in-oven camera
- Wireless precision probe For simple and precise results
- Moisture Plus a burst of steam for professional quality cooking results at home
- Direct Water No need to fill any water tanks
- Taste Control Prevents overcooked dishes

#### Included:

- 1 Perforated baking tray
- 1 Universal baking tray
- 2 Self Clean Ready Baking and Roasting Racks
- 1 Rack with rail system

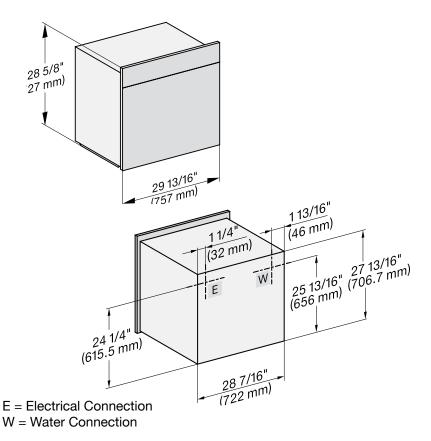


### MATERIAL #

11805610

ODEOUEIO ATIONS	
SPECIFICATIONS	
Overall Unit Dimensions	29¹³/₁₅" (757 mm) W x 28⁵/₅" (727 mm) H x 23³/₄" (603 mm) D
Niche	
Minimum Cabinet Niche Opening	28½" (724 mm) W x 28¼4" (718 mm) H x 24" (610 mm) D
Plumbing	
Water Supply Requirements	<ul> <li>Cold water connection</li> <li>Male 3/8" compression fitting</li> <li>Water pressure range 14.5 psi (1 bar) and 145 psi (10 bar)</li> </ul>
Water Connection Line (Supplied)	Length: 5 ft (1.5 m) Female 3/8" compression.
Electrical	
Electrical Requirements	120/208-240V, 60Hz, 30 Amps
Power Cord	NEMA 14-30 plug, 5 ft (1.52 m)
Shipping	
Shipping Weight	215 lbs (98 kg)
Shipping Dimensions	30 <sup>7</sup> /16" (776 mm) W x 35 <sup>3</sup> /4" (907 mm) H x 32 <sup>15</sup> /16" (836 mm) D

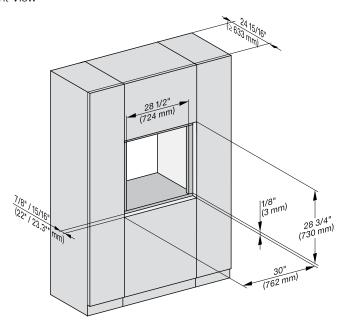
#### PRODUCT DIMENSIONS



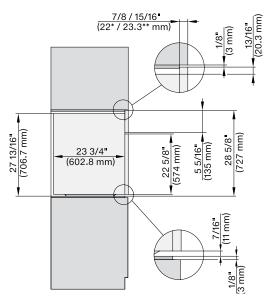
## Míele

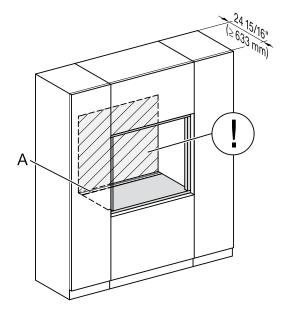
#### FLUSH CUTOUT DIMENSIONS

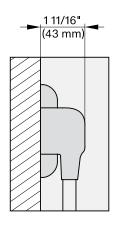
Front View



Side View





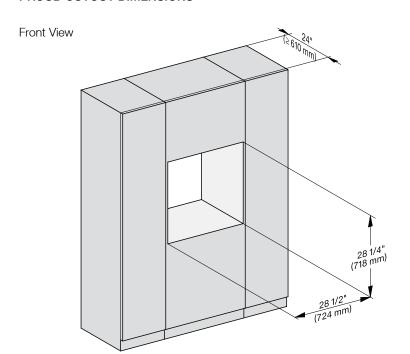


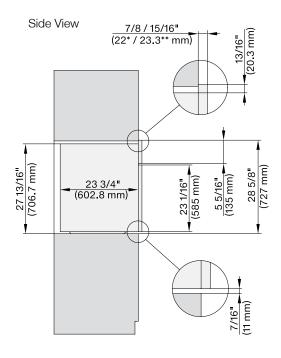
- A Cut-out (4" x 28" [100 mm x 720 mm]) in the bottom of the cabinet for the power cord and Ventilation
- ①- Electrical and water supplies are recommended to be placed in adjacent cabinetry.

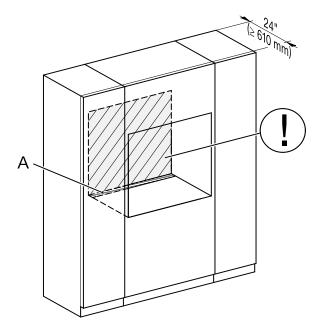
  Additional cabinet depth is required when placing the electrical and water supplies behind the appliance.

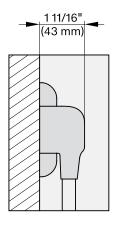
### Míele

#### PROUD CUTOUT DIMENSIONS









- A Cut-out (4" x 28" [100 mm x 720 mm]) in the bottom of the cabinet for the power cord and Ventilation
- ①- Electrical and water supplies are recommended to be placed in adjacent cabinetry.

  Additional cabinet depth is required when placing the electrical and water supplies behind the appliance.