# HC 2092

Fully Integrated Appliances

# LIEBHERR

### **Refrigeration and Freezing**







home.liebherr.com

Estimated Yearly Energy Cost* in US \$ 81  Sound rating** dB(A) 44  Refrigerator capacity cu.ft. (I) 13.5(382)  BioFresh compartment cu.ft. (I) -  Freezer capacity cu.ft. (I) 6.0(170)  Electronic control MagicEye with digital temp. display, touch electronic  Defrost type Automatic  Interior light LED Light column/ LED ceiling  Number of shelves 3  Number of BioFresh drawers -  Number of Freezer drawers 3  Refrigerator Temperature range °F (°C) +36°F to +43°F (+2°C to +6°C)  Freezer Temperature range °F (°C) +7°F to -17°F (-14°C to -27°C)  Water filter yes  Ice maker Fixed with water connection Ice cube output lbs. (kg.) 3.1(1.4)  Ice cube stock lbs. (kg.) 6(2.7)  Door hinges left/right  Product dimensions  in inch (H/W/D) 79 13/16" / 35 7/8" / 24 1/16  in cm (H/W/D) 80"-81 5/8" / 36 1/16" / 25"  in cm (H/W/D) 103.2-207.2/91.5/63.5  Net weight lbs. (kg) 368.2(167)		HC 2092		
Sound rating** dB(A)  Refrigerator capacity cu.ft. (I)  BioFresh compartment cu.ft. (I)  Freezer capacity cu.ft. (I)  Electronic control  MagicEye with digital temp. display, touch electronic  Defrost type  Automatic  Interior light  LED Light column/ LED ceiling  Number of shelves  3  Number of BioFresh drawers  -  Number of freezer drawers  3  Refrigerator Temperature range °F (°C)  Water filter  yes  Ice maker  Fixed with water connection  Ice cube output lbs. (kg.)  Door hinges  Product dimensions  in inch (H/W/D)  Cut out dimensions  in inch (H/W/D)  80°-815/8" / 36 1/16" / 25"  in cm (H/W/D)  Net weight lbs. (kg)  368.2(167)	Energy consumption (kWh/y)	580		
Refrigerator capacity cu.ft. (I)  BioFresh compartment cu.ft. (I)  Freezer capacity cu.ft. (I)  Electronic control  MagicEye with digital temp. display, touch electronic  Defrost type  Automatic  Interior light  LED Light column/ LED ceiling  Number of shelves  3  Number of BioFresh drawers  - Number of freezer drawers  3  Refrigerator Temperature range °F (°C)  Water filter  Ice maker  Ice cube output lbs. (kg.)  Door hinges  Product dimensions  in inch (H/W/D)  in cm (H/W/D)  in cm (H/W/D)  Net weight lbs. (kg)  368.2(167)  14.00170  MagicEye with digital temp. 6.0(170)  -  MagicEye with digital temp. 6.0(170)  Atomatic  LED Light column/ LED ceiling 7  Automatic  -  LED Light column/ LED ceiling 7  Automatic -  LED Light column/ -  Automatic -  LE	Estimated Yearly Energy Cost* in US \$	81		
BioFresh compartment cu.ft. (I)  Freezer capacity cu.ft. (I)  Electronic control  MagicEye with digital temp. display, touch electronic  Defrost type  Automatic  Interior light  LED Light column/ LED ceiling  Number of shelves  3  Number of BioFresh drawers  - Number of freezer drawers  3  Refrigerator Temperature range °F (°C)  Freezer Temperature range °F (°C)  Water filter  Ice maker  Ice cube output lbs. (kg.)  Door hinges  Product dimensions  in inch (H/W/D)  in cm (H/W/D)  Net weight lbs. (kg)  368.2(167)	Sound rating** dB(A)	44		
Freezer capacity cu.ft. (I)  Electronic control  MagicEye with digital temp. display, touch electronic  Defrost type Automatic  Interior light  LED Light column/ LED ceiling  Number of shelves  3  Number of BioFresh drawers - Number of freezer drawers  3  Refrigerator Temperature range °F (°C)  Water filter  yes  Ice maker  Fixed with water connection  Ice cube stock lbs. (kg.)  Door hinges  Froduct dimensions  in inch (H/W/D)  in cm (H/W/D)  Automatic  MagicEye with digital temp.  display, touch electronic  Automatic  LED Light column/ LED ceiling  Automatic  1. EAD Light column/ LED ceiling  Automatic  1. EAD Light column/ LED ceiling  4. Automatic  1. ED Light column/ LED ceiling  8. Automatic 1. ED Light column/ LED ceiling 1. EAD Light column/ LED celling 1. EAD Light column/ Light c	Refrigerator capacity cu.ft. (l)	13.5(382)		
Electronic control display, touch electronic  Defrost type Automatic  Interior light LED Light column/ LED ceiling  Number of shelves 3  Number of door racks 6  Number of BioFresh drawers -  Number of freezer drawers 3  Refrigerator Temperature range °F (°C) +36°F to +43°F (+2°C to +6°C)  Freezer Temperature range °F (°C) +7°F to -17°F (-14°C to -27°C)  Water filter yes  Ice maker Fixed with water connection  Ice cube output lbs. (kg.) 3.1(1.4)  Ice cube stock lbs. (kg.) 6(2.7)  Door hinges left/right  Product dimensions  in inch (H/W/D) 79 13/16" / 35 7/8" / 24 1/16  in cm (H/W/D) 80"-815/8" / 36 1/16" / 25"  in cm (H/W/D) 80"-815/8" / 36 1/16" / 25"  in cm (H/W/D) 368.2(167)	BioFresh compartment cu.ft. (l)	-		
display, touch electronic  Defrost type Automatic  Interior light LED Light column/ LED ceiling  Number of shelves 3 Number of door racks 6 Number of BioFresh drawers - Number of freezer drawers 3 Refrigerator Temperature range °F (°C) +36°F to +43°F (+2°C to +6°C)  Freezer Temperature range °F (°C) +7°F to -17°F (-14°C to -27°C)  Water filter yes Ice maker Fixed with water connection Ice cube output lbs. (kg.) 3.1(1.4) Ice cube stock lbs. (kg.) 6(2.7) Door hinges Ieft/right  Product dimensions  in inch (H/W/D) in cm (H/W/D) 202.7/91/61.5  Cut out dimensions  in inch (H/W/D) 80°-815/8°/361/16°/25° in cm (H/W/D) 1000 1000 1000 1000 1000 1000 1000 100	Freezer capacity cu.ft. (l)	6.0(170)		
Defrost type  Automatic  Interior light  LED Light column/ LED ceiling  Number of shelves  3  Number of BioFresh drawers  - Number of freezer drawers  3  Refrigerator Temperature range °F (°C)  Freezer Temperature range °F (°C)  Water filter  yes  Ice maker  Fixed with water connection  Ice cube output lbs. (kg.)  Joor hinges  Product dimensions  in inch (H/W/D)  in cm (H/W/D)  for the dimensions  in inch (H/W/D)  in cm (H/W/D)  303.2-207.2/91.5/63.5  Net weight lbs. (kg)  368.2(167)	Electronic control	MagicEye with digital temp.		
Interior light  Number of shelves  3  Number of door racks  6  Number of BioFresh drawers  - Number of freezer drawers  3  Refrigerator Temperature range °F (°C)  Water filter  yes  Ice maker  Fixed with water connection  Ice cube output lbs. (kg.)  Joor hinges  In inch (H/W/D)  in cm (H/W/D)  in cm (H/W/D)  Net weight lbs. (kg)  3 (203.2-207.2/91.5/63.5)  In the filter of the product dimensions  In cm (H/W/D)  Refrigerator Temperature range °F (°C)  #36°F to +43°F (+2°C to +6°C)  #7°F to -17°F (-14°C to -27°C)  #7°F to -17°F (-14°C to		display, touch electronic		
Number of shelves  Number of door racks  Number of BioFresh drawers  Number of freezer drawers  Refrigerator Temperature range °F (°C) +36°F to +43°F (+2°C to +6°C +7°F to -17°F (-14°C to -27°C)  Water filter  Ice maker  Ice cube output lbs. (kg.)  Ice cube stock lbs. (kg.)  Door hinges  Product dimensions  in inch (H/W/D)  in cm (H/W/D)  To 13/16" / 35 7/8" / 24 1/16  Cut out dimensions  in inch (H/W/D)  Row-815/8" / 36 1/16" / 25"  in cm (H/W/D)  Net weight lbs. (kg)  368.2(167)	Defrost type	Automatic		
Number of door racks  Number of BioFresh drawers  Number of freezer drawers  Refrigerator Temperature range °F (°C) +36°F to +43°F (+2°C to +6°C +7°F to -17°F (-14°C to -27°C)  Water filter  Ice maker  Ice cube output lbs. (kg.)  Ice cube stock lbs. (kg.)  Door hinges  Product dimensions  in inch (H/W/D)  in cm (H/W/D)  Ty 13/16" / 35 7/8" / 24 1/16  To to didmensions  in inch (H/W/D)  Row -815/8" / 36 1/16" / 25"  in cm (H/W/D)  Net weight lbs. (kg)  368.2(167)	Interior light	LED Light column/ LED ceiling		
Number of BioFresh drawers       -         Number of freezer drawers       3         Refrigerator Temperature range °F (°C)       +36°F to +43°F (+2°C to +6°C)         Freezer Temperature range °F (°C)       +7°F to -17°F (-14°C to -27°C)         Water filter       yes         Ice maker       Fixed with water connection         Ice cube output lbs. (kg.)       3.1(1.4)         Ice cube stock lbs. (kg.)       6(2.7)         Door hinges       left/right         Product dimensions       in inch (H/W/D)       79 13/16" / 35 7/8" / 24 1/16         in cm (H/W/D)       202.7/91/61.5         Cut out dimensions       in inch (H/W/D)       80"-815/8" / 36 1/16" / 25"         in cm (H/W/D)       203.2-207.2/91.5/63.5         Net weight lbs. (kg)       368.2(167)	Number of shelves	3		
Number of freezer drawers       3         Refrigerator Temperature range °F (°C)       +36°F to +43°F (+2°C to +6°C)         Freezer Temperature range °F (°C)       +7°F to -17°F (-14°C to -27°C)         Water filter       yes         Ice maker       Fixed with water connection         Ice cube output lbs. (kg.)       3.1(1.4)         Ice cube stock lbs. (kg.)       6(2.7)         Door hinges       left/right         Product dimensions       in inch (H/W/D)       79 13/16" / 35 7/8" / 24 1/16         in cm (H/W/D)       202.7/91/61.5         Cut out dimensions       in inch (H/W/D)       80"-81 5/8" / 36 1/16" / 25"         in cm (H/W/D)       203.2-207.2/91.5/63.5         Net weight lbs. (kg)       368.2(167)	Number of door racks	6		
Refrigerator Temperature range °F (°C)       +36°F to +43°F (+2°C to +6°C)         Freezer Temperature range °F (°C)       +7°F to -17°F (-14°C to -27°C)         Water filter       yes         Ice maker       Fixed with water connection         Ice cube output lbs. (kg.)       3.1(1.4)         Ice cube stock lbs. (kg.)       6(2.7)         Door hinges       left/right         Product dimensions       in inch (H/W/D)       79 13/16" / 35 7/8" / 24 1/16         in cm (H/W/D)       202.7/91/61.5         Cut out dimensions       in inch (H/W/D)       80"-815/8" / 36 1/16" / 25"         in cm (H/W/D)       203.2-207.2/91.5/63.5         Net weight lbs. (kg)       368.2(167)	Number of BioFresh drawers	-		
Freezer Temperature range °F (°C) +7°F to -17°F (-14°C to -27°C)  Water filter yes  Ice maker Fixed with water connection  Ice cube output lbs. (kg.) 3.1(1.4)  Ice cube stock lbs. (kg.) 6(2.7)  Door hinges left/right  Product dimensions  in inch (H/W/D) 79 13/16" / 35 7/8" / 24 1/16  in cm (H/W/D) 202.7/91/61.5  Cut out dimensions  in inch (H/W/D) 80"-815/8" / 36 1/16" / 25"  in cm (H/W/D) 203.2-207.2/91.5/63.5  Net weight lbs. (kg) 368.2(167)	Number of freezer drawers	3		
Water filter       yes         Ice maker       Fixed with water connection         Ice cube output lbs. (kg.)       3.1(1.4)         Ice cube stock lbs. (kg.)       6(2.7)         Door hinges       left/right         Product dimensions       in inch (H/W/D)       79 13/16" / 35 7/8" / 24 1/16         in cm (H/W/D)       202.7/91/61.5         Cut out dimensions       in inch (H/W/D)       80"-81 5/8" / 36 1/16" / 25"         in cm (H/W/D)       203.2-207.2/91.5/63.5         Net weight lbs. (kg)       368.2(167)	Refrigerator Temperature range °F (°C)	+36°F to +43°F (+2°C to +6°C)		
Ice maker	Freezer Temperature range °F (°C)	+7°F to -17°F (-14°C to -27°C)		
Solution	Water filter	yes		
Ice cube stock lbs. (kg.)   6(2.7)	Ice maker	Fixed with water connection		
Door hinges left/right  Product dimensions in inch (H/W/D) 79 13/16" / 35 7/8" / 24 1/16 in cm (H/W/D) 202.7/91/61.5  Cut out dimensions in inch (H/W/D) 80"-81 5/8" / 36 1/16" / 25" in cm (H/W/D) 203.2-207.2/91.5/63.5  Net weight lbs. (kg) 368.2(167)	Ice cube output lbs. (kg.)	3.1(1.4)		
Product dimensions in inch (H/W/D) 79 13/16" / 35 7/8" / 24 1/16 in cm (H/W/D) 202.7/91/61.5  Cut out dimensions in inch (H/W/D) 80"-81 5/8" / 36 1/16" / 25" in cm (H/W/D) 203.2-207.2/91.5/63.5  Net weight lbs. (kg) 368.2(167)	Ice cube stock lbs. (kg.)	6(2.7)		
$\begin{array}{lll} \text{in inch (H/W/D)} & 7913/16\text{"}/357/8\text{"}/241/16\\ \\ \text{in cm (H/W/D)} & 202.7/91/61.5\\ \\ \hline \textbf{Cut out dimensions} \\ \\ \text{in inch (H/W/D)} & 80\text{"}-815/8\text{"}/361/16\text{"}/25\text{"}\\ \\ \text{in cm (H/W/D)} & 203.2-207.2/91.5/63.5\\ \\ \text{Net weight lbs. (kg)} & 368.2(167)\\ \\ \end{array}$	Door hinges	left/right		
in cm (H/W/D) $202.7/91/61.5$ Cut out dimensions in inch (H/W/D) $80^{\circ}-815/8^{\circ}/361/16^{\circ}/25^{\circ}$ in cm (H/W/D) $203.2-207.2/91.5/63.5$ Net weight lbs. (kg) $368.2(167)$	Product dimensions			
Cut out dimensions       in inch (H/W/D)     80"-815/8" / 361/16" / 25"       in cm (H/W/D)     203.2-207.2/91.5/63.5       Net weight lbs. (kg)     368.2(167)	in inch (H/W/D)	79 13/16" / 35 7/8" / 24 1/16"		
in inch (H/W/D) 80"-815/8" / 361/16" / 25" in cm (H/W/D) 203.2-207.2/91.5/63.5 Net weight lbs. (kg) 368.2(167)	in cm (H/W/D)	202.7/91/61.5		
in cm (H/W/D) 203.2-207.2/91.5/63.5 Net weight lbs. (kg) 368.2(167)	Cut out dimensions			
Net weight lbs. (kg) 368.2(167)	in inch (H/W/D)	80"-815/8" / 361/16" / 25"		
	in cm (H/W/D)	203.2-207.2/91.5/63.5		
Voltage V/Hz 115/60	Net weight lbs. (kg)	368.2(167)		
	Voltage V/Hz	115/60		

<sup>\*</sup> Energy Cost will depend on utility rates and use. Estimated energy cost based on a national average electricity cost of 14 cents per KWh.



Accessories	
Water Filter	9880980/7440002
Stainless Steel Round Handles	9900339
Brushed Aluminimum Square Handle	s 9900513
Stainless Steel Panels Refrigerator 8	9900337
Stainless Steel Panels Refrigerator 8	9900335
Stainless Steel Panels Freezer Draw	ers 9900323

### **Features**



Lengthen the shelf life and preserve the flavor of your foods with a dual refrigeration system that creates ideal conditions in both the refrigerator and freezer.



Liebherr's automatic IceMaker produces perfect ice cubes and keeps a constant supply on hand for every occasion.



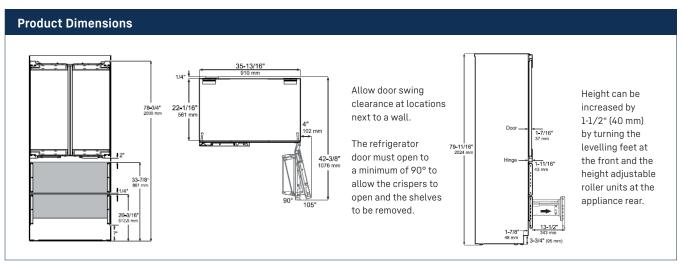
Ensure the door closes gently to reduce any unnecessary sounds.



Store food securely within reach thanks to fully extendable pull-out drawers. The SoftTelescopic system provides convenient and reliable self-retraction with soft closing.

<sup>\*\*</sup> Noise output - according to EN 60704-3

## **Diagrams**



# Inset Installation Style Frameless Installation Style 17 - 3/4\* (451 mm) 13 - 7/16\* (341 mm) 35 - 3/4\* (908 mm) (421 mm) (421 mm) (421 mm) (421 mm)

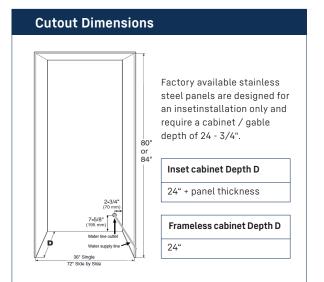
	4"		\$ 4"
Cabinet opening A	Cabinet opening B	Cabinet opening A	Cabinet opening B
80"	45-1/4" (1150 mm)	80"	45-3/4" (1162 mm)
84"	49-1/4" (1251 mm)	84"	49-3/4" (1264 mm)

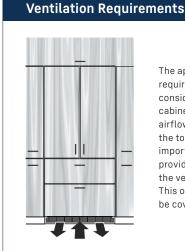
Minimum panel thickness is 5/8" (16 mm).

Maximum panel thickness is 1-1/2" (38 mm).

Maximum weight of the refrigerator panel is 60 lbs (27 kg).

Maximum weight of each freezer panel is 26.5 lbs (12 kg).





The appliance do not require ventilation considerations in the cabinetry. The required airflow is directed through the toe kick base. It is important to use the provided cover grille for the ventilation opening. This opening must not be covered.