

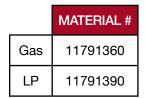
HR 1124-3 G/LP 30" All Gas (4 Burner) Range

Features:

- Direct Select Display Easy to read and control
- Four Powerful Burners Plenty of cooking space
- Self Clean Oven For easy cleaning
- TwinPower fans Convection oven for more even baking and better roasting

Included:

- 1 Wire Rack, 1 Telescopic Rack Self Clean Ready
- 1 Baking Tray with PerfectClean

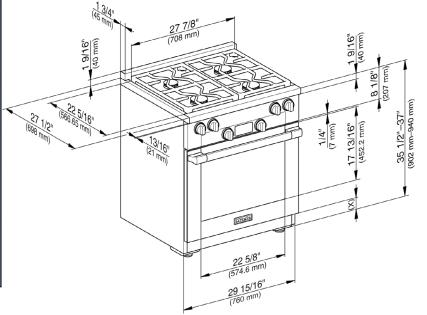






PRODUCT DIMENSIONS

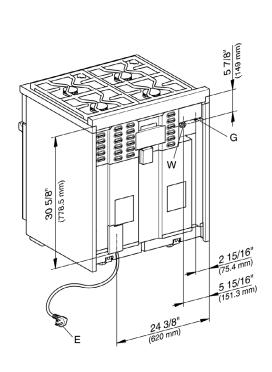
SPECIFICATIONS	
Overall Unit Dimensions	29 ¹⁵ / ₁₆ " (760 mm) W x 35 ¹ / ₂ " - 37" (902 - 940 mm) H x 26 ¹ / ₂ " (678 mm) D [Depth to control panel]
Niche	
Minimum Cabinet Niche Opening	30" (762 mm) W x 35 ¹ / ₂ " (902 mm) H
Gas	
Gas Line Connection	1/2" NPT
Electrical	
Electrical Requirements	110-120V, 60Hz, 15A
Power Cord	NEMA 5-15p, 5' 11" (1.8m)
Shipping	
Shipping Weight	337.3 lbs (153 kg)
Shipping Dimensions	37 ⁷ / ₁₆ " (950 mm)W x 52" (1,294 mm) H x 31¹/₂" (800 mm) D

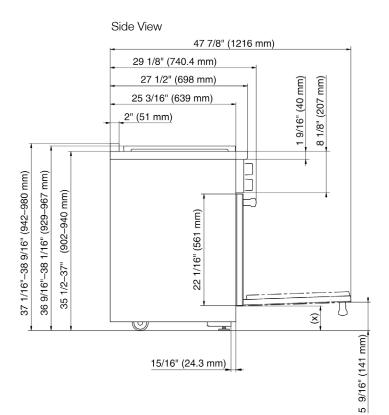




ADDITIONAL PRODUCT DIMENSIONS

Rear View



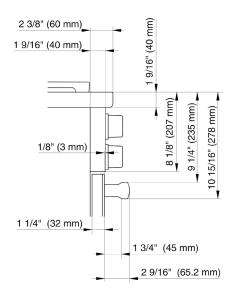


(x) = Toe-kick height adjustment 5" - 6 1/2" (127 mm - 165.1 mm)

E = Electrical connection

G = Gas connection

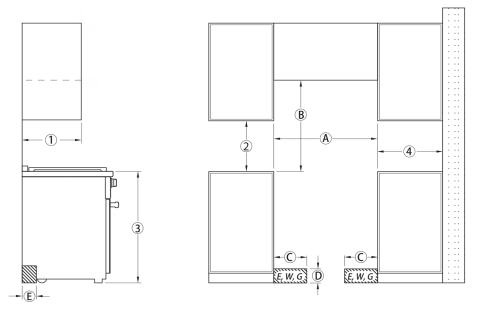
Bullnose Details





NICHE DETAILS

All Gas & DF 30" Range BTU Output				
Gas Burners:	(1) 12,500 BTU (G/LP); (3) 19,500 BTU (G/LP)			
Total BTU Output	t 71,000 BTU (G/LP)			
Oven Burners				
Oven Top Burners	22,000 BTU (G); 20,150 BTU (LP)			
Oven Bottom Burner	25,500 BTU (G) 23,200 BTU (LP)			



(c), (c), (c) The shaded area represents the installation area for the connections: (c) E = Electrical connection, (c) W = Water connection, (c) G = Gas connection

Position	Dimensions	Description		
1	13" (330 mm)	Maximum depth of top cabinet		
2	18" (457 mm)	Minimum distance to bottom edge of top cabinet		
3	35 1/2"-37" (901-940 mm)	Distance from the floor to cooktop surface		
4	10" (254 mm)	Minimum distance to combustible surfaces.		
(A)	min. 30" (762 mm)	Niche width Please contact Miele Technical Service for more information.		
B	37" (940 mm)	Minimum distance between the top of the cooking area and the bottom of an unprotected combustible surface.		
	30" (762 mm)	Minimum distance between the top of the cooking area and the bottom of the Miele Range Hood (DAR model with DRxB XL or DRxB XXL blower).		
	Refer to the Installation instructions for the Miele ventilation hood, Appliance dimensions (Distance between cooktop and ventilation hood (S)). For all other hoods please consult the manufacturer's specifications			
	for required distances.			
©	approx. 10 13/16" (274 m m)	Maximum connection width right and left	Position of the wall socket	
D	approx. 4 1/2" (115 mm)	Maximum connection height		
E	approx. 2 13/16" (72 mm)	Maximum connection depth		