# HRE524 • 24" Refrigerator • 5 Class





Stainless Frame

Stainless Solid

Integrated Frame

Integrated Solid

# **Additional Options**

Accessory panels are designed for easy installation on Integrated models



Stainless Handleles Panel

### **Key Features**

- Industry Exclusive: Full-depth lower interior maximizes storage options
- Industry Leading: Variable speed compressor delivers maximum energy efficiency, faster temperature response, and quieter operation
- Stainless steel interior
- Stainless steel cabinet, toe kick, and accents
- U-Adjust™ Interior: 19 adjustable positions
- Three removable, full-extension Slide & Secure™ Bins
- Convection cooling system provides a quick cool down and consistent temperature
- Temperature range: 33°F 70°F

- Adjustable bright white or blue LED lighting
- Soft close door with articulating hinge
- Volume of 5.2 cu ft holds up to 94 bottles (12 oz) or 148 cans (12 oz)
- Digital touch pad control with blue LED display
- Stainless steel handle (7/8" diameter)
- Integrated model requires 3/4" custom door panel and handle (not supplied by U-Line)
- Field reversible door is shipped right-hand hinged
- Built-in or freestanding
- Four adjustable leveling legs

#### **MODEL DETAILS**

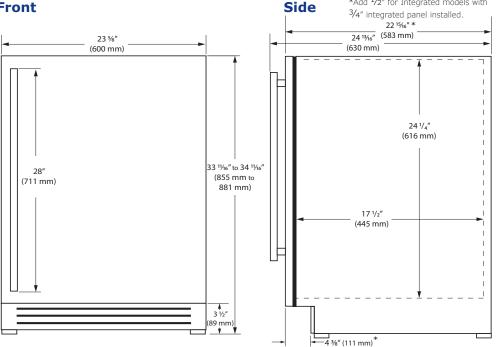
Model	Voltage/Hz	Door Swing	Finish	Shipping Weight
UHRE524-SG01A	115 / 60	Field Reversible	Stainless Frame	163 lb
UHRE524-SS01A	115 / 60	Field Reversible	Stainless Solid	148 lb
UHRE524-IG01A	115 / 60	Field Reversible	Integrated Frame	156 lb
UHRE524-IS01A	115 / 60	Field Reversible	Integrated Solid	139 lb

#### **ACCESSORIES**

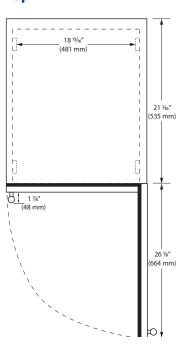
Model	Description	Finish	Shipping Weight
ULAGRILLE24	Adjustable Grille (Accepts Integrated Panel)	Black	3 lb
ULASHP24FRAME*	Stainless Handleless Panel Frame	Stainless	10 lb
ULASHP24SOLID*	Stainless Handleless Panel Solid	Stainless	15 lb

#### **Dimensions**

### **Front**



### Top

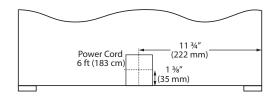


## **Specifications**

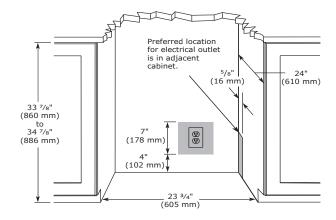
Model	HRE524
Amps: Running	1.2
Capacity: Bottle (12 oz)	94
Capacity: Can (12 oz)	148
Capacity: Volume (cu ft)	5.2
Capacity: Wine Bottle (750 ml)	N/A
Dimensions: Product Depth	22 <sup>15</sup> / <sub>16</sub> " / 583 mm
Dimensions: Product Height (Min.)	33 <sup>11</sup> / <sub>16</sub> " / 855 mm
Dimensions: Product Width	23 5/8" / 600mm
Energy Consumption: Avg. Per Year	275 - 305 kWh
Energy Consumption: Avg. Per Year ENERGY STAR (glass door)	275 - 305 kWh No
3, 1	
ENERGY STAR (glass door)	No
ENERGY STAR (glass door) ENERGY STAR (solid door)	No Yes
ENERGY STAR (glass door)  ENERGY STAR (solid door)  Product Weight: Max	No Yes 163 lb
ENERGY STAR (glass door)  ENERGY STAR (solid door)  Product Weight: Max  Refrigerant Type:	No Yes 163 lb R600a

## **Back**

\*Add  $\frac{1}{2}$ " for Integrated models with



### **Cabinet Cut-Out**



### Warranty

- 1 Year (parts & labor) / 5 year sealed system (parts)
- 2 Year (parts & labor) / 5 year sealed system (parts) upgrade at no cost with product registration



#### **Installation Notes**

- No additional clearance is needed for ventilation
- Do not obstruct front grille air flow









See complete warranty for details