Míele



36" Flush-Mounted Gas Cooktop KM 2355





FEATURES

- 5 completely sealed burners:
 (1) 650 3,900 BTU Auxiliary burner
 (2) 1,100 6,000 BTU Normal burner
 (1) 1,800 9,500 BTU High Speed burner
- (1) 700 15,000 BTU Double-inset super burner
- NEW Flush mounted gas cooktop
- NEW Dishwasher-safe ComfortClean grates
- Center controlled with stainless steel knobs
- · Ignition safety control

SPECIFICATIONS	
KM 2355 G Cooktop	Item #26235560USA
KM 2355 LP Cooktop	Item #26235561USA
Туре	Flush-mounted gas cooktop
Dimensions	35 ¹ / ₈ " (892mm) W x 3 ¹ / ₁₆ " (77mm) H x 20 ³ / ₁₆ " (512mm) D To flush mount, please refer to page 30 in the installation manual
Electrical	
Electrical Requirements	120 V, 60 Hz, 15 Amps
Power Cord	Power cord 4 ft (1.2m)
	3-wire power supply
	Natural gas or LP available
Shipping	
Shipping Weight	51.8 lbs
Shipping Dimensions	41³/10" W x 9" H x 256/10" L
Support	
Call	800.843.7231
20/20	⁴ 2020 technologies.com

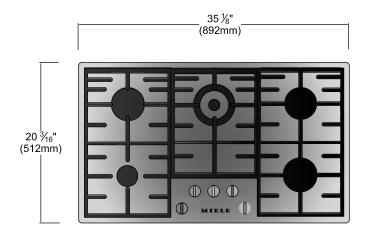


Dishwasher-safe ComfortClean grates

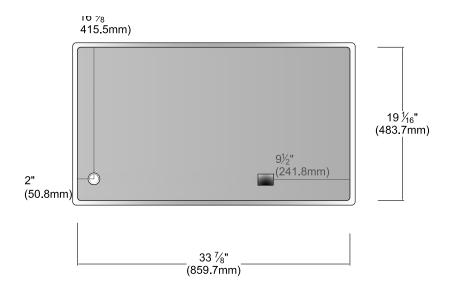


PRODUCT VIEWS

Top View



Bottom View

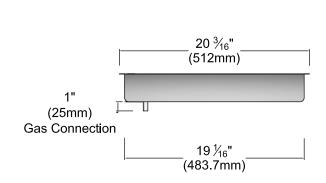


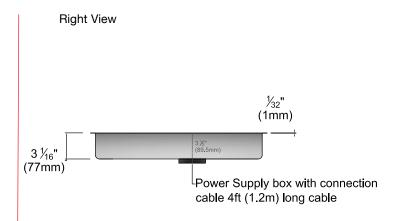
36" Flush-Mounted Gas Cooktop KM 2355



PRODUCT VIEWS

Left View





Cut Out

