WF45T6000AV

SAMSUNG

Samsung 4.5 cu. ft. Front Load Washer with Vibration Reduction Technology+



Signature Features

4.5 cu. ft. Capacity

• Fewer loads, less time in the laundry room, and more time doing the things you love.

Vibration Reduction Technology+

• Reduces noise and vibration for extra quiet washing.

Self Clean+

• Eliminates 99% of bacteria¹ in the drum.

Available Color

Brushed Black



Vibration Reduction Technology+



Self Clean+

Features

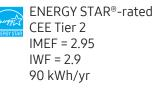
- 4.5 cu. ft. Capacity
- Vibration Reduction Technology+
- Self Clean+1
- Smart Care²
- Swirl+ Drum Interior
- Closet-Depth Fit³
- Stackable
- UL Certified
- 1200 RPM Maximum Spin Speed
- Direct Drive Motor

- •10 Preset Washing Cycles
- 6 Additional Washing Options
- 5 Temperature Levels
- LED Display: Ice Blue
- 24-Hour Delay End

Convenience

- Child Lock
- Delay End
- Dispenser Trays: Main Wash, Softener, Bleach

Rating





ADA Compliant⁴

¹Based on testing by Intertek of the Self Clean+ cycle on the WF6000R.

²Requires Samsung Smart Washer/Dryer App. The Samsung Smart Washer/Dryer App supports Android OS 2.3.6 or later and iOS 3 or later for iPhone models. Samsung Smart Washer/Dryer App available in App Store and Play Store.

³Designed to fit a 40" installation depth.

⁴ ADA Compliant when using 27" wide riser (Riser model codes: WE272NV, WE272NW, WE272NC).

WF45T6000AV

SAMSUNG

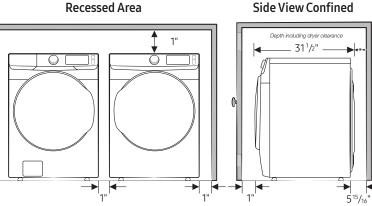
Samsung 4.5 cu. ft. Front Load Washer with Vibration Reduction Technology+

Installation Specifications

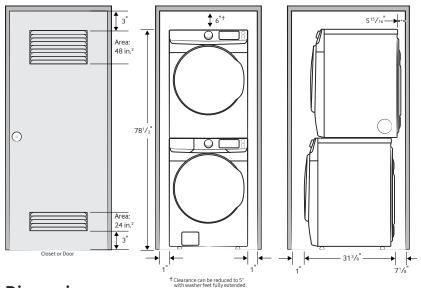
If the washer and dryer are installed together or the dryer alone, the closet front must have two unobstructed air openings for a combined minimum total area of 72-inch² (see stacked build below). Your washer alone does not require a specific air opening. *Required spacing (External exhaust elbow may require additional space).

1. Alcove or closet installation

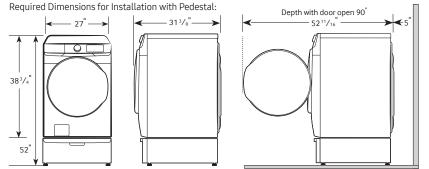
Minimum Clearance for Closet and Alcove Installations:



2. With stacked washer and dryer



Dimensions



10 Preset Washing Cycles:

Normal, Heavy Duty, Bedding, Quick Wash, Permanent Press, Delicates, Whites, Activewear, Rinse and Spin, Self Clean+

6 Additional Washing Options:

Presoak, Delay End, Smart Care, Sound, Child Lock, Spin Only

5 Temperature Levels: Hot, Warmer, Warm, Cool, Cold

5 Spin Speeds:

High, Medium High, Medium, Low, No Spin

5 Soil Levels: Heavy, Medium Heavy, Normal, Medium Low, Light

Dispenser Trays: Main Wash, Softener, Bleach

Warranty

One (1) Year Parts and Labor Three (3) Years Stainless Steel Drum (Part Only) Ten (10) Years Direct Drive Motor (Part Only)

Product Dimensions & Weight (WxHxD)

Dimensions: 27" x 38³/₄" x 31³/₈" Weight: 200 lbs

Shipping Dimensions & Weight (WxHxD)

Dimensions: 29³/₈" x 42³/₈" x 34¹/₈" Weight: 205 lbs

Color Brushed Black	Model # WF45T6000AV	UPC Code 887276436548
Matching Dryer (Electr Brushed Black Brushed Black	ic/Gas) DVE45T6000V DVG45T6000V	887276439419 887276439426
Pedestal Brushed Black	WE402NV	887276310145
Riser Brushed Black	WE272NV	887276197630
Accessories Stacking Kit	SKK-8K	887276344034

Actual color may vary. Design, specifications, and color availability are subject to change without notice. Non-metric weights and measurements are approximate.

@2021 Samsung Electronics America, Inc., 85 Challenger Road, Ridgefield Park, NJ 07660. Tel: 800-SAMSUNG. samsung.com. Samsung is a registered trademark of Samsung Electronics Co., Ltd.