

# H 2780 BP

# 30" Convection Oven - ContourLine

### Features:

- Easy Control Intuitive controls
- Soft Open and Close Doors
- Self Cleaning Oven
- Cool Touch Front protects againt burns

## Included:

- 1 Universal baking tray
- 1 Baking and Roasting Rack with Perfect Clean

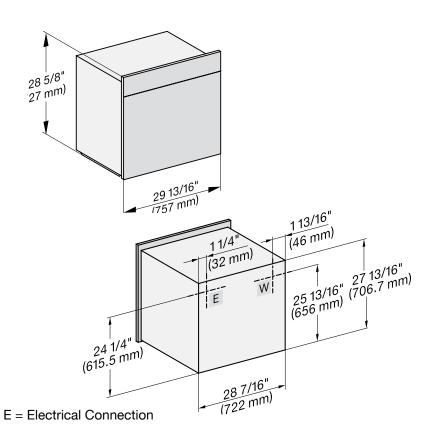


## MATERIAL #

11805320

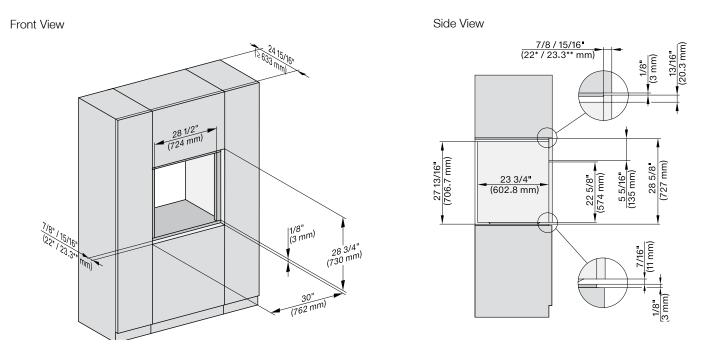
SPECIFICATIONS	
Overall Unit Dimensions	29¹³/₁6" (757 mm) W x 28⁵/ଃ" (727 mm) H x 23³/₄" (603 mm) D
Niche	
Minimum Cabinet Niche Opening	28 <sup>1</sup> / <sub>2</sub> " (724 mm) W x 28 <sup>1</sup> / <sub>4</sub> " (718 mm) H x 24" (610 mm) D
Electrical	
Electrical Requirements	120/208-240V, 60Hz, 30 Amps
Power Cord	NEMA 14-30 plug, 5 ft (1.52 m)
Shipping	
Shipping Weight	215 lbs (98 kg)
Shipping Dimensions	30 <sup>7</sup> /16" (776 mm) W x 35 <sup>3</sup> /4" (907 mm) H x 32 <sup>15</sup> /16" (836 mm) D

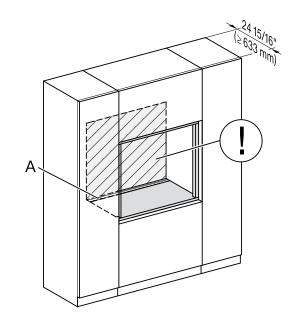
#### PRODUCT DIMENSIONS

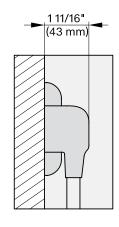




#### FLUSH CUTOUT DIMENSIONS



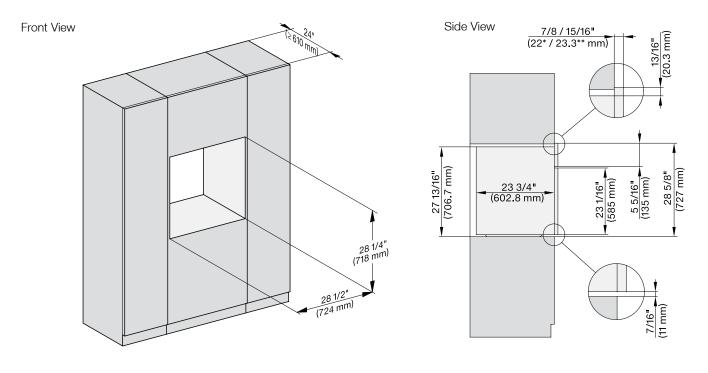


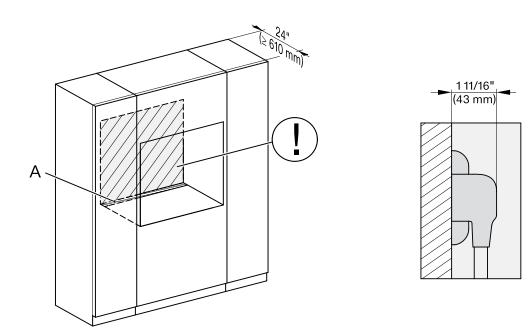


- A Cut-out (4" x 28" [100 mm x 720 mm]) in the bottom of the cabinet for the power cord and Ventilation
- I)- Electrical and water supplies are recommended to be placed in adjacent cabinetry.
  Additional cabinet depth is required when placing the electrical and water supplies behind the appliance.



#### PROUD CUTOUT DIMENSIONS





A - Cut-out (4" x 28" [100 mm x 720 mm]) in the bottom of the cabinet for the power cord and Ventilation

Electrical and water supplies are recommended to be placed in adjacent cabinetry.
 Additional cabinet depth is required when placing the electrical and water supplies behind the appliance.