

### H 7180 BP

## 30" Convection Oven - ContourLine

#### Features:

- DirectSensor S Intuitive touch controls
- Miele@Home Control the appliances with your app
- · Self Cleaning Oven
- Automatic programs easily master new recipies

#### Included:

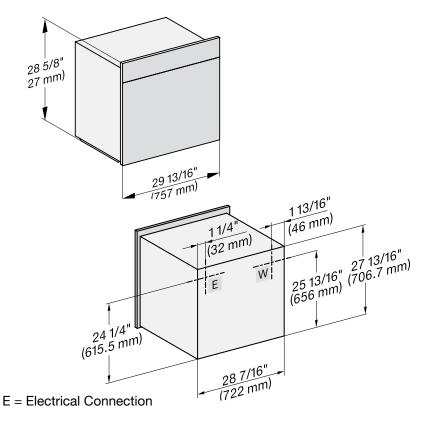
- 1 Universal baking tray
- 1 Self Clean Ready Baking and Roasting Rack with Perfect Clean
- 1 Self Clean Ready Rack with rail system





SPECIFICATIONS	
Overall Unit Dimensions	29 <sup>13</sup> / <sub>16</sub> " (757 mm) W x 28 <sup>5</sup> / <sub>8</sub> " (727 mm) H x 23 <sup>3</sup> / <sub>4</sub> " (603 mm) D
Niche	
Minimum Cabinet Niche Opening	28 <sup>1</sup> / <sub>2</sub> " (724 mm) W x 28 <sup>1</sup> / <sub>4</sub> " (718 mm) H x 24" (610 mm) D
Electrical	
Electrical Requirements	120/208-240V, 60Hz, 30 Amps
Power Cord	NEMA 14-30 plug, 5 ft (1.52 m)
Shipping	
Shipping Weight	215 lbs (98 kg)
Shipping Dimensions	30 <sup>7</sup> /16" (776 mm) W x 35 <sup>3</sup> /4" (907 mm) H x 32 <sup>15</sup> /16" (836 mm) D

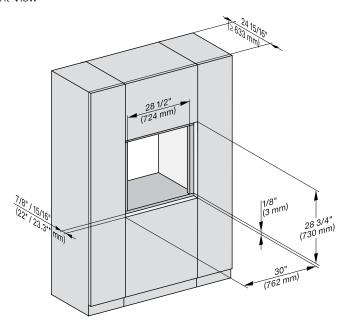
#### PRODUCT DIMENSIONS



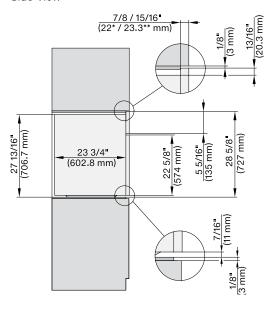
# Míele

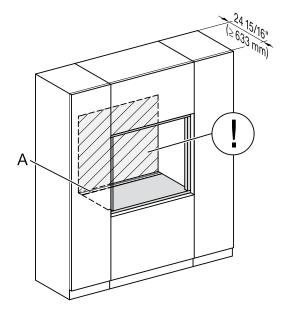
#### FLUSH CUTOUT DIMENSIONS

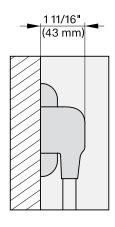
Front View



Side View





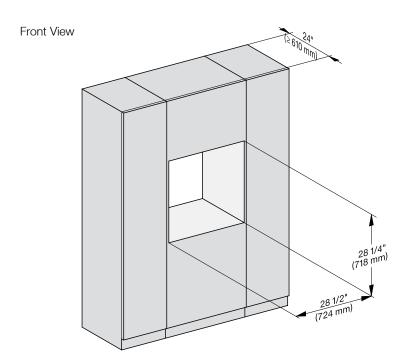


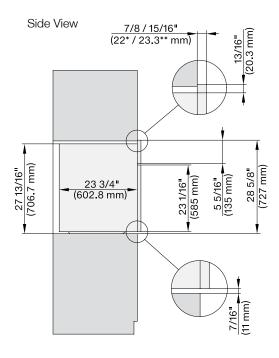
- A Cut-out (4" x 28" [100 mm x 720 mm]) in the bottom of the cabinet for the power cord and Ventilation
- ①- Electrical and water supplies are recommended to be placed in adjacent cabinetry.

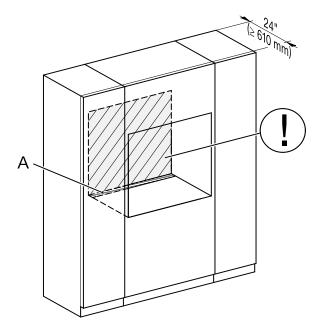
  Additional cabinet depth is required when placing the electrical and water supplies behind the appliance.

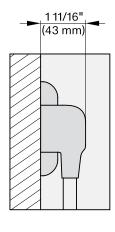
## Míele

#### PROUD CUTOUT DIMENSIONS









- A Cut-out (4" x 28" [100 mm x 720 mm]) in the bottom of the cabinet for the power cord and Ventilation
- ①- Electrical and water supplies are recommended to be placed in adjacent cabinetry.

  Additional cabinet depth is required when placing the electrical and water supplies behind the appliance.