

H 7240 BM

24" Speed Oven - PureLine

Features:

- Speed ovens combine the functionality of a microwave and compact convection oven into one appliance
- DirectSensor S Intuitive touch controls
- WifiConn@ct Monitor appliances from your mobile device
- Automatic programs easily master new recipes

Included:

- 1 Baking and Roasting Rack with Perfect Clean
- 1 Glass Dish

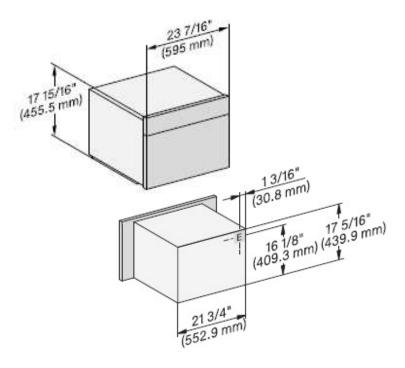


MATERIAL

11804510

SPECIFICATIONS	
Overall Unit Dimensions	23 ⁷ /16" (595 mm) W x 17 ¹⁵ /16" (455.5 mm) H x 21 ⁵ /8" (549 mm) D
Niche	
Minimum Cabinet Niche Opening	22 ¹ / ₈ " (562 mm) W x 17 ¹¹ / ₁₆ " (450 mm) H x 24" (610 mm) D
Electrical	
Electrical Requirements	120/208-240V, 60Hz, 30 Amps
Power Cord (Convertible to hardwire)	NEMA 14-30 plug, 5 ft (1.52 m)
Shipping	
Shipping Weight	101 lbs (46 kg)
Shipping Dimensions	27³/₅" (695 mm) W x 23⁵/₅" (600 mm) H x 38³/₅" (975 mm) D

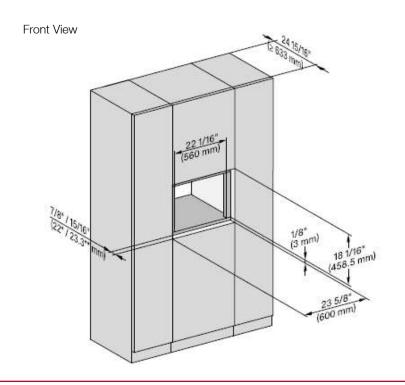
PRODUCT DIMENSIONS

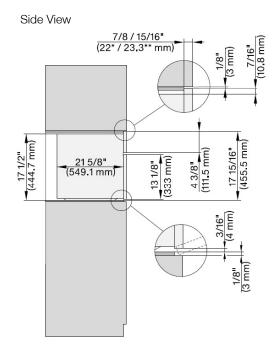


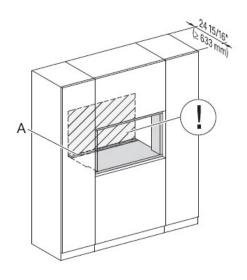
E = Electrical connection

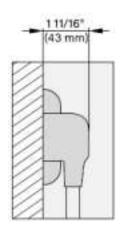
Miele

FLUSH CUTOUT DIMENSIONS







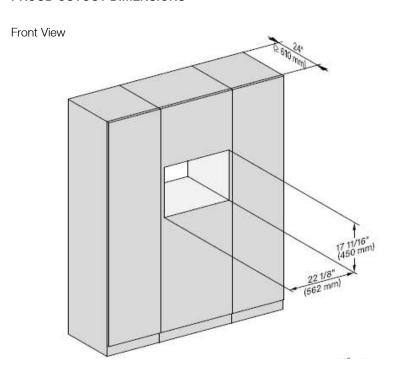


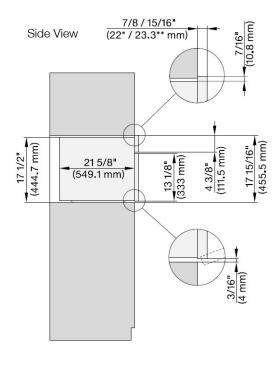
- A Cut-out (4" x 28" [100 mm x 720 mm]) in the bottom of the cabinet for the power cord and Ventilation
- ①- Electrical and water supplies are recommended to be placed in adjacent cabinetry.

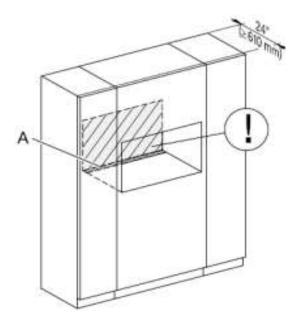
 Additional cabinet depth is required when placing the electrical and water supplies behind the appliance.

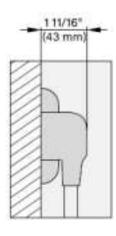
Miele

PROUD CUTOUT DIMENSIONS









- A Cut-out (4" x 28" [100 mm x 720 mm]) in the bottom of the cabinet for the power cord and Ventilation
- ①- Electrical and water supplies are recommended to be placed in adjacent cabinetry.

 Additional cabinet depth is required when placing the electrical and water supplies behind the appliance.