

# H 7240 BM - Graphite Grey 24" Speed Oven - VitroLine

## Features:

- Speed ovens combine the functionality of a microwave and compact convection oven into one appliance
- DirectSensor S Intuitive touch controls
- WifiConn@ct Monitor appliances from your mobile device
- · Automatic programs easily master new recipes

## Included:

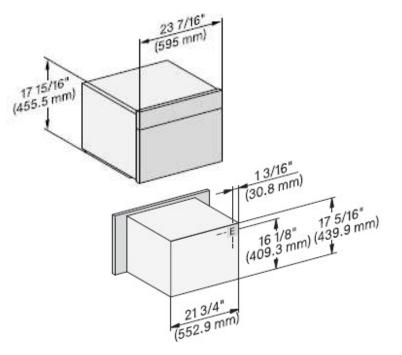
- 1 Baking and Roasting Rack with Perfect Clean
- 1 Glass Dish



# MATERIAL #

11804520

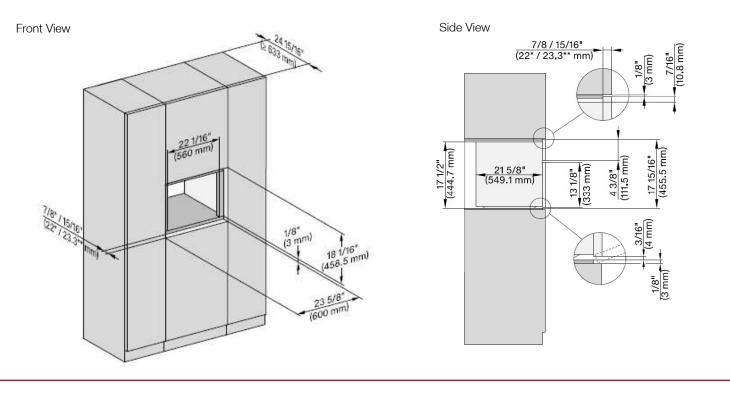
SPECIFICATIONS	
Overall Unit Dimensions	23 <sup>7</sup> /16" (595 mm) W x 17 <sup>15</sup> /16" (455.5 mm) H x 21 <sup>5</sup> /8" (549 mm) D
Niche	
Minimum Cabinet Niche Opening	22 <sup>1</sup> / <sub>8</sub> " (562 mm) W x 17 <sup>11</sup> / <sub>16</sub> " (450 mm) H x 24" (610 mm) D
Electrical	
Electrical Requirements	120/208-240V, 60Hz, 30 Amps
Power Cord (Convertible to hardwire)	NEMA 14-30 plug, 5 ft (1.52 m)
Shipping	
Shipping Weight	101 lbs (46 kg)
Shipping Dimensions	27³/₃" (695 mm) W x 23⁵/₃" (600 mm) H x 38³/₅" (975 mm) D

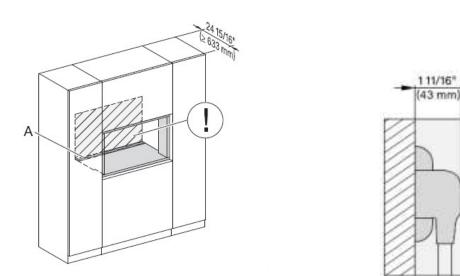


E = Electrical connection



### FLUSH CUTOUT DIMENSIONS



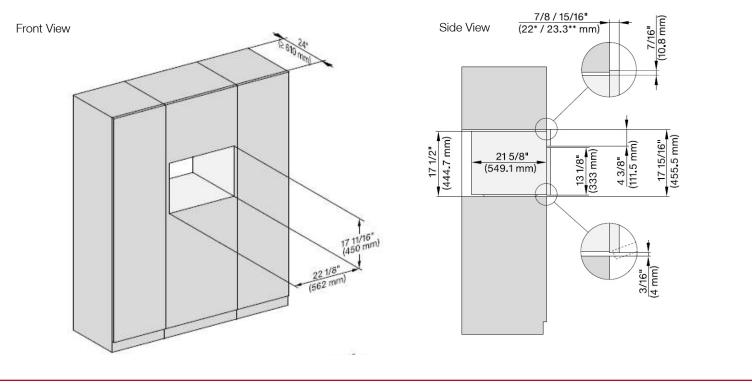


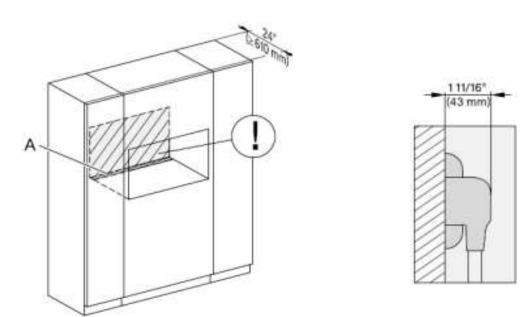
A - Cut-out (4" x 28" [100 mm x 720 mm]) in the bottom of the cabinet for the power cord and Ventilation

I)- Electrical and water supplies are recommended to be placed in adjacent cabinetry.
 Additional cabinet depth is required when placing the electrical and water supplies behind the appliance.



### PROUD CUTOUT DIMENSIONS





- A Cut-out (4" x 28" [100 mm x 720 mm]) in the bottom of the cabinet for the power cord and Ventilation
- Electrical and water supplies are recommended to be placed in adjacent cabinetry.
  Additional cabinet depth is required when placing the electrical and water supplies behind the appliance.