# MONOGRAM 30" BUILT-IN ADVANTIUM® 120

# ZSB9132NSS







#### THE MONOGRAM STATEMENT COLLECTION

Edge-to-edge handles, polished stainless steel and hand finished edges convey a sense of solidity and beauty

### 5-IN-1-OVEN

Experience exceptional flexibility and cooking results with this innovative five-in-one oven. Advantium® Technology enhanced, it can be used as a convection oven, toaster oven, warming/proofing oven, precision cook oven, and microwave

#### POWERFUL PERFORMANCE

Oven-quality foods cook up to four times faster than a conventional oven, with no preheating required

#### SPEEDCOOK TECHNOLOGY

Offering the ultimate in cooking speed and flexibility, the halogenlighting system combines with microwave technology to Speedcook favorite foods to perfection in minutes, with no preheating

#### SPACIOUS INTERIOR

Generous, 1.7-cu.-ft oven space with a large 16" turntable allows for full rotation of a 9" x 13" casserole dish; plus the removable oven rack offers the convenience of multi-level cooking

#### PREPROGRAMMED RECIPES

Provide quick and easy programming of over 175 pre-set food selections and allows programming of up to 30 custom recipes

#### INSTALLATION FLEXIBILITY

Ovens can be installed in 30" wall cabinet and can also be installed undercounter

#### LCD CONTROLS

Allow you to adjust oven settings with little effort





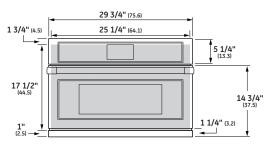
#### **SPECIFICATIONS**

Overall Width	29 3/4" (75.6 cm)
Overall Height	20 1/4" (51.4 cm)
Overall Depth	23" (58.4 cm)
Oven Door Clearance	13 1/4" (33.6 cm)
Overall Oven Interior Capacity	1.7 cu. ft.
Oven Interior Dimensions (W x H x D)	20 1/16" x 8 1/2" x 17" (51 cm x 21.6 cm x 43.2 cm)
Minimum Cabinet Width	30" (76.2 cm)
Minimum Cabinet Depth	21 1/2" (54.6 cm)
Minimum Base Support	130 lbs (59 kg)
Cutout Width	25 1/4" (64.1 cm)
Cutout Height	17 1/2" (44.5 cm)
Cutout Depth	21 1/2" (54.6 cm) Min
Voltz/Hertz/Amps	120 VAC, 60 Hz, 15A
Conduit Length	48 1/2" (123.2 cm)
Electrical Rating	1.8 kW at 120V
Total Amps	15 amps
Shipping Weight	92 lbs (41.7 kg)

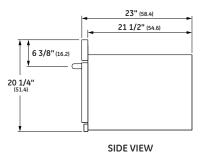
# ATTENTION ELECTRICIAN:

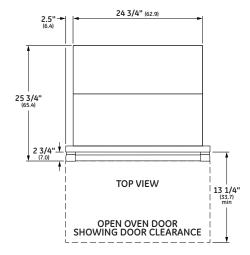
A 120V, 60Hz, 15 Amp circuit is required. An individual properly grounded branch circuit or circuit breaker is required. Hardware junction box is required for built-in product.

#### **OVERALL DIMENSIONS**



FRONT VIEW (SHOWING CUTOUT OVERLAP)





Dimensions in parentheses are in centimeters unless otherwise noted. Actual product dimensions may vary due to manufacturing tolerances.



# WALL INSTALLATION **TOP VIEW** 1 7/16 (36.5) 30" flush inset width with 1/8" reveals 23 1/2" min (59.7) cutout depth 1 7/8" (47.6) Top cleat 21 1/2" min (54.6) B Top cleat ELECTRICAL 20 1/2" 2 3/8"(60.3) 17 1/2" (44.5) 17 1/2' (44.5) 25 1/4" (64.1) cutout width 1 1/8" (28.5) -D Bottom cleat (Extends full depth of cabinet less side cleat setback) 36 3/4" (93.3) Α Allow 1/8" (0.3) clearances from side edges of oven door STANDARD **FLUSH INSET FLUSH INSET INSTALLATION INSTALLATION** INSTALLATION **FRONT VIEW** UNDERCOUNTER INSTALLATION В Dimension varies 1 ELECTRICAL 21 1/2" min (54.6) cutout depth 17 1/2' 23 1/2" min (59.7) cutout depth 25 1/4" (64.1) **STANDARD** STANDARD INSTALLATION **FLUSH INSET** INSTALLATION **FRONT VIEW INSTALLATION**

#### HELPFUL TIPS

- A Based on a user height of 5' 6" to 5' 10"
- B Junction box location (May also be located in adjacent cabinet.)
- Platform must be able to support 130 lbs (59 kg)
- Top surface of cabinet must be an appearance finished surface for flush installation.
- E Cleats may be visible and should be finished to match cabinetry.
- Maximum toe kick height of 4" when installed beneath a certified cooktop.

For more details, refer to the installation instructions for this product on Monogram. com. Dimensions in parentheses are in centimeters unless otherwise noted.